## **OBSTETRICS & GYNECOLOGY (CODE: OG)**

Number	COMPETENCY The student should be able to:	Domain K/S/A/C	Level K/KH/ SH/P	Core (Y/N)	Objectives	Date	Time	Suggested Teaching Learning method	Suggested Assessment method	Number required to certify P	Vertical Integration
					OBSTETRICS & GYNAEC	OLOGY		•	•		
Тор	c: Demographic and Vital Statistics		Num	Number of competencies: (03)			Number of procedures that require certif				
OG1.1	Define and discuss birth rate, maternal mortality and morbidity	К	КН		,		8.30-9.30 2.30-4.30	Lecture, Small group discussion	Short notes		Community Medicine

31.2	Define and discuss perinatal mortality and				a) At the end of the session,	Lecture,	Short notes		Communit
	morbidity including perinatal and neonatal				phase III part 1 students	Small group			Medicine
	mortality and morbidity audit				should be able to define and	discussion			
					discuss perinatal mortality				
					and morbidity including				
					perinatal and neonatal				
					mortality and morbidity audit.				
					b) At the end of the session,				
					phase Ⅲ part 1 students				
					should be able to define				
					perinatal mortality and				
					neonate mortality.				
					c) At the end of the session,				
					phase III part 1 students				
					should be able to discuss the				
					most common causes for				
					neonate and perinatal				
					mortality.			1	
					d) At the end of the session,				
		К	KH	Y	phase Ⅲ part 1 students				
					should be able to discuss				
					about the pre-disposing				
					factors for perinatal mortality				
					and morbidity.				
					e) At the end of the session,				
					phase Ⅲ part 1 students				
					should be able to discuss				
					about the prevention and				
					steps to reduce the perinatal				
					mortality and morbidity.				

discuss still birth and abortion	K asic anator	KH my and en	Y nbryology)	At the end of the session, students should be a) At the end of the session, phase III part 1 students should be able to define still birth and abortions. b) At the end of the session, phase III part 1 students should be able to discuss different types of abortions. c) At the end of the session, phase III part 1 students should be able to list the causes for still birth and abortions.		Lecture, Small group discussion	Short notes		Forensic Medicine & Toxicology
Number of con	npetencies	s: (01)			Numbe	er of procedur	es that require	certification	on : (NIL)

tract, relationship to other pelvic organs, applied anatomy as related to Obstetrics and Gynaecology.	κ	КН	Y	phase II students should be able to describe and discuss the development of female reproductive tract (embryology) b) At the end of the session phase II students should be able to discuss about the anatomy of female reproductive tract c) At the end of the session phase II students should be able to discuss about the changes in the anatomy of the female reproductive tract during pregnancy d) At the end of the session phase II students should be able to discuss about the relationship of uterus and adnexa to other pelvic organs e) At the end of the session phase II students should be able to discuss about the anatomy of maternal pelvis and different pelvic configurations f) At the end of the session phase II students should be able to discuss about the applied anatomy of female reproductive tract g) At the end of the session phase II students should be able to discuss about the structures which are cut		Small group discussion	station		Anatomy
Topic: Physiology of conception			Num		Numbe	er of procedur	es that require	certification	on : (NIL)

OG3.1	Describe the physiology of ovulation, menstruation, fertilization, implantation and gametogenesis.	К	К	Y	phase II students should be	19.03.2021 08.10.2021	8.30-9.30 8.30-9.30 2.30-4.30	Lecture, seminars	Theory		Physiology
					phase III part 1 students should be able to discuss about the steps of male and female gametogenesis d) At the end of the session phase III part 1 students should be able to discuss about the safe and unsafe period during the menstrual cycle.  e) At the end of the session phase III part 1 students should be able to discuss about the fertilization and implantation of the fertilized ovum						
Тор	ic: Development of the fetus and the plac	centa		Nun	nber of competencies: (01)		Numb	er of procedu	res that require	e certificatio	n : (NIL)

	embryology of fetus, factors influencing fetal growth and development, anatomy and physiology of placenta, and teratogenesis  COMPETENCY	K	K	Y	a) At the end of the session phase II students should be able to discuss about the development of embryo and organogenesis b) At the end of the session phase II students should be able to discuss about the factors influencing fetal growth and development c) At the end of the session phase II students should be able to discuss about the development of fetal organ systems d) At the end of the session phase II students should be able to discuss about the fetal circulation and the changes in the circulation at birth e) At the end of the session phase II students should be able to discuss about the organ systems developing from the layers of the embryof) At the end of the session phase III part 1 students should be able to discuss about the development and structures of placenta g) At the end of the session phase III part 1 students should be able to discuss about the anatomy and physiology of the placenta h) At the end of the session phase III part 1 students should be able to discuss about the anatomy and physiology of the placenta h) At the end of the session phase III part 1 students should be able to discuss about the anatomy and physiology of the placenta h) At the end of the session phase III part 1 students should be able to discuss	02.04.2021 15.10.2021 06.01.2023 27.01.2023 03.02.2023	8.30-9.30 8.30-9.30 2.30-4.30 9.30-10.30 9.30-10.30	Lecture, Small group discussion	Suggested	Number	Vertical
	The student should be able to:	K/S/A/C		(Y/N)				Teaching Learning method	Assessment method	required to certify P	Integration
Topic: Pre	conception counselling			Num	nber of competencies:(02)	Number of procedures that require certification : (NIL)					

OG5.1	Describe, discuss and identify pre-existing			I	a) At the end of the session,	12 10 2021	8.30-9.30	Lecture,	Theory/		<u> </u>
065.1	medical disorders and discuss their				phase 3 part 1 student must			Bedside	clinical	ı	1
	management; discuss evidence-based					10.02.2023		clinics	assessment	ı	1
	=						9.30-10.30	CIITICS	assessinent	ı	1
	intrapartum care				_	17.02.2023				ı	1
						17.05.2023	2.30-4.30			ı	1
					complicated by pre-existing					ı	1
					medical disorders.					ı	1
					b) At the end of the session,					ı	1
					phase 3 part 2 student must					ı	1
					be able to describe the					ı	1
					pathology and the effect of					ı	1
					various medical disorders on					ı	1
					antenatal mother and her					ı	1
					foetus.					ı	1
					c) At the end of the session,					ı	1
					phase 3 part 2 student must					ı	1
					be able to discuss regarding					ı	1
					the management of pre					ı	1
					existing medical disorders in					ı	1
		K/S	SH	Υ	periconceptional, antenatal					ı	1
					periods and the care during					ı	1
					the intrapartum period.					ı	1
					d) At the end of the session,					ı	1
					phase 3 part 2 student must					ı	1
					be able to give prepregnancy					ı	1
					counselling for a women with					ı	1
					medical disorder					ı	1
					e) At the end of the session,					ı	1
					phase 3 part 2 student must					ı	1
					be able to discuss regarding					ı	1
					pregnancy management with					ı	1
					thyroid disorder complicating					ı	I
					pregnancy					ı	I
					f) At the end of the session,					ı	I
					phase 3 part 2 student must					ı	I
					be able to discuss regarding					ı	I
					pregnancy management with					ı	I
					respiratory disorder					ı	I
					complicating pregnancy					ı	I

OG5.2	Determine maternal high risk factors and verify immunization status	K/S	SH	Y	a) At the end of the session, phase 3 part 1 student must be able to identify maternal high risk factors that can effect woman during the pregnancy and in intrapartum period. b) At the end of the session, phase 3 part 2 student must be able to define and verify the immunisation status of the woman for various diseases that can affect the pregnancy and its outcome.		Lecture, Bedside clinics	Theory/ clinical assessment		
	Topic: Diagnosis of pregnancy			Nun	nber of competencies:(01)	Numbe	er of procedur	es that require	e certificatio	on : (NIL)

representational engineers (1000000 VI Vellipotellelous IVI)	Topic: Maternal Changes in pregnancy	S	SH	Y	elaborate the differentiating features of each condition from normal pregnancy. c) At the end of the session, phase 2 students must able to list out the tests carried out for the diagnosis of pregnancy and the principles underlying various diagnostic methods. d) At the end of the session, phase 2 students must able to demonstrate the clinical signs of pregnancy, choose appropriate test required for confirmation of pregnancy and interpret the results of the tests, so performed.						
--------------------------------------------------------------	--------------------------------------	---	----	---	---------------------------------------------------------------------------------------------------------------------------------------------------------------------------------------------------------------------------------------------------------------------------------------------------------------------------------------------------------------------------------------------------------------------------------------------------------------------------------------------------	--	--	--	--	--	--

	gastrointestinal system in pregnancy				changes that occur in during pregnancy. b) At the end of the session, phase 2 students must be					
					able to describe and elaborate the physiology changes in gastrointestinal, genito urinary, cardiovascular, respiratory, renal and haematological systems occur in mother during the pregnancy and its implications.					
Topic: An	Fopic: Antenatal Care			Number of competencies: (08)						

p ir e	Describe, demonstrate, document and perform an obstetrical examination including a general and abdominal examination and clinical monitoring of inaternal and fetal well-being;	K/S	SH	Y	a) At the end of the session, phase 3 part 2 student must be able to describe the steps of general, obstetric examination and different methods of monitoring maternal and foetalwell being during the antenatal period. b) At the end of the session, phase 3 part 2 student must be able to communicate with the patient and demonstrate the various steps of general and obstetric abdominal examination including inspection, palpation, Leopold manoeuvres and auscultation of foetal heart. c) At the end of the session, phase 3 part 2 student must be able to document and summarise all the necessary and significant findings of general and obstetric abdominal examination so as to arrive at a diagnosis for a given obstetric patient in an antenatal ward. d) At the end of the session, phase 3 part 2 student must be able to perform and document the general and obstetric examination in an antenatal OPD setting.	24.05.2023	2.30-4.30	Small group discussion, Bedside clinics, Lecture	Written/ Viva voce/ Skill assessment		Community Me
--------------	---------------------------------------------------------------------------------------------------------------------------------------------------------------------------------	-----	----	---	-----------------------------------------------------------------------------------------------------------------------------------------------------------------------------------------------------------------------------------------------------------------------------------------------------------------------------------------------------------------------------------------------------------------------------------------------------------------------------------------------------------------------------------------------------------------------------------------------------------------------------------------------------------------------------------------------------------------------------------------------------------------------------------------------------------------------------------------------------------------------------------------------------------------------------------------	------------	-----------	--------------------------------------------------------------	--------------------------------------	--	--------------

Bedside Skill
clinic, DOAP assessment/
session, Written/ Viva
Small group voce
discussion
uiscussion

OG8.5	Describe and demonstrate pelvic	K/S	SH	K/S	a) At the end of the	31.05.2023	2.30-4.30	DOAP	Skill	
	assessment in a model				session, phase 3 part 2			session	assessment	
					student must be able to					
					demonstrate the					
					anatomical position of					
					pelvis, different					
					landmarks, structures					
					and diameters of female					
					pelvis in a specimen.					
					b) At the end of the					
					session, phase 3 part 2					
					student must be able to					
					list out all the					
					components of female					
					pelvis that are of clinical					
					significance and which					
					are assessed during					
					pelvic examination.					
					c) At the end of the					
					session, phase 3 part 2					
					student must be able to					
					perform pelvic					
					assessment in a model					
					and document all the					
					findings so examined.					
					-					
1										
1										
1										
1										

OG8.6	Assess and counsel a patient in a	K/S	SH	K/S	a) At the end of the	7.06.2023	2.30-4.30	DOAP	Skill	
000.0	simulated environment regarding	100	0.1		session, phase 3 part 2	7.00.2020	2.00 1.00		assessment	
	appropriate nutrition in pregnancy				student must be able to			Bedside clinic		
	appropriate manner in programmy				enumerate the nutritional					
					and caloric requirements					
					of a woman during her					
					pregnancy and post					
					partum period according					
					to her BMI, co existing					
					medical and obstetric					
					disorders.					
					b) At the end of the					
					session, phase 3 part 2					
					student must be able to					
					elicit the dietary history					
					from an antenatal					
					woman admitted in the					
					antenatal ward and					
					calculate the deficit/					
					excess accordingly.					
					c) At the end of the					
					session, phase 3 part 2					
					student must be able to					
					communicate with an					
					antenatal woman and					
					counsel regarding her					
					dietary modifications					
					accordingly.					

OG8.7	Enumerate the indications for and types of	K	KH	K	a) At the end of the	14.05.2021	8.30 - 9.30	Lecture,	Written/ Viva	
	vaccination in pregnancy				session, phase 2			Small group	voce	
	racemation in programmy				students must be able to			discussion	1.000	
					list out all the diseases			alcodocion		
					that are preventable by					
					vaccination					
					b) At the end of the					
					session, phase 2					
					students must be able to					
					enumerate the vaccines					
					safe during the					
					pregnancy, route,					
					dosage to be given and					
					common adverse effects					
					of those vaccines.					

the investigations including the use of ultrasound in the initial assessment and monitoring in pregnancy		enumerate the indications of ultrasound during pregnancy in first, second and third trimester. b) At the end of the session, phase 3 part 1 student must be able to identify and diagnose conditions like ectopic pregnancy, multiple gestation, molar pregnancy and importance of placental localization in pregnancy. c) At the end of the session, phase 3 part 2 student must be able to understand and explain different methods of antepartum fetal survillence		9.30.10.30	discussion		
Topic: Diagnosis of pregnancy	Number of competencies:(01)						

0004	Classify define and	1/	IZLI	V	Va\ At the end of	07.40.0004	0.00.000	14	The arm /Olive's	
OG9.1	Classify, define and	K	KH	Υ		27.10.2021	8.30-9.30	Lecture,	Theory/Clinic	
	discuses the aetiology and				session, Phase III Part I		8.30-9.30	Small group	al	
	management of abortions				students must be able to		8.30-9.30	discussion,	assessment/	
	including threatened,				define the types of	13.10.2023	8.30-9.30	Bedside	Viva voce	
	incomplete, inevitable,					20.10.2023	8.30-9.30	clinics		
	missed and septic				<ul><li>b) At the end of session,</li></ul>	27.09.2023	2.30-4.30			
					Phase III Part I students					
					must be able to describe					
					different etiology for first					
					and second trimester					
					loss					
					c) At the end of session,					
					Phase III Part II students					
					must be able to describe					
					the investigations and					
					management of					
					threatened abortion,					
					incomplete and complete					
					abortions.					
					d) At the end of session,					
					Phase III Part II students					
					must be able to					
					diagnose and manage					
					missed and septic					
					abortion and its sequelae					
					e) At the end of session,					
					Phase III Part II students					
					must be able to					
					enumerate causes for	1			1	
					recurrent pregnancy loss					
					and its evaluation and					
					manangement					
					f) At the end of session,					
					Phase III Part II students					
					must be able to describe					
					clinical approach in					
					different types of					
					abortions					
						I			1	

OG9.2	Describe the steps and observe/ assist in	K	KH	Υ	Ya) At the end of	05.11.2021	2.30-4.30	Lecture,	Theory/Clinic	
	the performance of an MTP evacuation				session, Phase III Part I	20.10.2023	8.30-9.30	Small group	al	
					students must be able to			discussion,	assessment/	
					identify the steps of MTP			Bedside	Viva voce	
					evacuation.			clinics		
					<ul><li>b) At the end of session,</li></ul>					
					Phase III Part I students					
					must be able to observe					
					the steps of MTP					
					evacuation.					
								I	I	'

OG9.3	Discuss the aetiology, clinical features,	S	SH	Υ	Ya) At the end of	03.11.2021	8.30-9.30	Lecture,	Theory/Clinic	
	differential diagnosis of acute abdomen in				session, Phase III Part I	24.01.2023	8.30-9.30	Small group	al	
	early pregnancy (with a focus on ectopic				students must be able to	25.01.2023	8.30-9.30	discussion,	assessment/	
	pregnancy) and enumerate the principles				list out the aetiology,	10.03.2023	9.30-10.30	Bedside	Viva voce	
	of medical and surgical management				clinical features and	17.03.2023	9.30-10.30	clinics		
					differential diagnosis of	14.06.2023	2.30-4.30			
					acute abdomen in early					
					pregnancy.					
					b) At the end of session,					
					Phase III Part II students					
					must be able to describe					
					the aetiology and clinical					
					features of ectopic					
					pregnancy with 100 %					
					accuracy.					
					c) At the end of session,					
					Phase III Part II students					
					must be able to					
					enumerate the					
					principles of medical and					
					surgical management of					
					ectopic pregnancy.					
					d) At the end of session,					
					Phase III Part II students					
					must be able to observe					
					Video demonstration of					
					surgeries done for					
					ectopic pregnancy					
					-1 -1 -37					
•										
•										

000 :	In a contract to	, .	171.1		\ A	10 11 222	0.00.0.00		144 244 (11.0)	
OG9.4	Discuss the clinical features, laboratory investigations, ultrasonography, differential	K	KH	Y	a) At the end of session,     Phase III Part I students		8.30-9.30 8.30-9.30	Lecture, Small group	Written/ Viva voce	
								discussion	voce	
	diagnosis, principles of management and						2.30-4.30	uiscussion		
	follow up of gestational trophoblastic						9.30-10.30			
	neoplasms					31.03.2023	9.30-10.30			
					b) At the end of session,					
					Phase III Part I students					
					must be able to understand					
					Etiopathogenesis of molar					
					pregnancy					
					c) At the end of session,					
					Phase III Part I students					
					must be able to enumerate					
					the clinical features and					
					investigations, management					
					and follow up of partial mole					
					and complete mole					
					d) At the end of session,				1	
					Phase III Part I & Part II					
					students must be able to					
					describe the diagnosis,					
					management and follow up					
					of gestational trophoblastic					
					neoplasm					
					Пеоріазіті					
222			1411		\ \ \ \ \ \ \ \ \ \ \ \ \ \ \ \ \ \ \		0.00.00	<u> </u>	11.00	
OG9.5	Describe the etiopathology, impact on	K	KH	Υ	a) At the end of session,	24.11.2021	8.30-9.30	Lecture,	Written/ Viva	
	maternal and fetal health and principles of				Phase III Part I students			Small group	voce	
	management of hyperemesis gravidarum				must be able to describe the			discussion	1	
					impact of hyperemesis				1	
					gravidarumon maternal and					
					fetal health.					
					b) At the end of session,					
					Phase III Part I students					
					must be able to enumerate					
					the principles of				1	
					management of hyperemesis				1	
					gravidarum.				1	
					g.avidarani.				1	
				1		I	Ī	1	1	

Topic: An	tepartum haemorrhage		Numl	ber of comp	petencies: (02)	Number of competencies that require certification: (NIL)					IIL)
OG10.1	Define, classify and describe the aetiology, pathogenesis, clinical features, ultrasonography, differential diagnosis and management of antepartum haemorrhage in pregnancy	К	КН	Y	Phase III Part I students must be able to define and	31.01.2023 01.02.2023	8.30-9.30 8.30-9.30 8.30-9.30 2.30-4.30	Lecture, Small group disussion, Bedside clinic			
OG10.2	Enumerate the indications and describe the appropriate use of blood and blood products, their complications and management.	К	КН	Y	a) At the end of session, Phase III Part I students must be able to list the indications and discuss the appropriate use of blood and blood products. b) At the end of session, Phase III Part I students must be able to recognize the complications and management of blood and blood products with 100% accuracy.	19.11.2021	2.30-4.30	Lecture, Small group discussion			Patholog y

OG12.1	Define, classify and describe the etiology	K	KH	Υ	t the end of the session	15.12.2021	8.30-9.30	Lecture,	Written/ Viva		
0012.1	and pathophysiology, early detection,	IX.	IXII	'	phase III part I students	14.02.2023	8.30-9.30	Small group	voce/ Skill	ı <b>İ</b>	1
	investigations; principles of management				should be able to define	15.02.2023	8.30-9.30	discussion,	assessment	ı <b>İ</b>	1
	of hypertensive disorders of pregnancy				gestational	14.04.2023		Bedside	assessifient	ı <b>İ</b>	1
								clinics		ı <b>İ</b>	1
	and eclampsia, complications of				hypertension,chronichyperte			Clinics		ı <b>İ</b>	1
	eclampsia.					28.06.2023	2.30-4.30			ı <b>İ</b>	1
					eclampsia, superimposed pre-	05.07.2023	2.30-4.30			ı <b>İ</b>	1
					eclampsia and eclampsia.					ı <b>İ</b>	1
					b) At the end of the session					ı <b>İ</b>	1
					phase III part I students be					ı <b>İ</b>	1
					able to list the risk factors for					ı <b>İ</b>	1
					pre-eclampsia.					ı <b>İ</b>	1
					c) At the end of the session					ı <b>İ</b>	1
					phase III part I students					ı <b>İ</b>	1
					Should be able to describe					ı <b>İ</b>	1
					etiopathological factors for					ı <b>İ</b>	1
					pre-eclampsia					ı <b>İ</b>	1
					d) At the end of the session					ı <b>İ</b>	1
					phase III part I students					ı <b>İ</b>	1
					should be able to recognise					ı <b>İ</b>	1
					the types of pre-eclampsia					ı <b>İ</b>	1
					e) At the end of the session					ı <b>İ</b>	1
					phase III part II should be					ı <b>İ</b>	1
					able to list the symptoms and					ı <b>İ</b>	1
					signs of pre-eclampsia					ı <b>İ</b>	1
					f) At the end of the session					ı <b>İ</b>	1
					phase III part II should be					ı <b>İ</b>	1
					able to list investigations to					ı <b>İ</b>	1
					diagnose pre-eclampsia.					ı <b>İ</b>	1
					g) At the end of the session					ı <b>İ</b>	1
					phase III part II should be					ı <b>İ</b>	1
					able to list the maternal and					ı <b>İ</b>	1
					fetal complications of pre-					ı <b>İ</b>	I
					eclampsia including HELLP					ı <b>İ</b>	I
					syndrome					ı <b>İ</b>	I
					h) At the end of the session					ı <b>İ</b>	I
					phase III part II should be					ı <b>İ</b>	I
					able to list atleast two					ı <b>İ</b>	I
					screening tests for prediction					ı <b>İ</b>	I

OG12.2	Define, classify and describe the etiology,	К	KH	Y	a) At the end of the	22.12.2021	8.30-9.30	Written/ Viva		
0012.2	pathophysiology, diagnosis, investigations,	.``			session phase III part I	21.02.2023	8.30-9.30	voce/ Skill		
	adverse effects on the mother and foetus					22.02.2023	8.30-9.30	assessment		
	and the management during pregnancy				to define anemia in	28.04.2023	9.30-10.30	accoccinion		
	and labor, and complications of anemia in				pregnancy.	05.05.2023	9.30-10.30			
	pregnancy				b) At the end of the	12.07.2023	2.30-4.30			
	pregnancy				session phase III part I	12.07.2025	2.50 4.50			
					students should be able					
					to list the types of					
					anaemia.					
					c) At the end of the					
					session phase III part I					
					students should be able					
					to describe the concept					
					of physiological anaemia					
					d) At the end of the					
					session phase III part I					
					students should be able					
					to list the symptoms and					
					signs of anaemia in					
					pregnancy e) At the end of the					
					session phase III part II					
					students should be able					
					to list the investigations					
					in the diagnosis of					
					anaemia					
					f) At the end of the					
					session phase III part II					
					students should be able					
					to recognise the					
					antepartum,intrapartum					
					and postpartum					
					complications					
					g) At the end of the					
					session phase III part II					
					students should be able					
					to list the measures to					
					prevent anaemia in			l	l	

OG12.3	Define, classify and describe the etiology,	K	KH	Υ	a) At the end of the	29.12.2021	8.30-9.30	Lecture,	Written/ Viva	
0012.0	pathophysiology, diagnosis, investigations,	1	1311		session phase III part I	28.02.2023	8.30-9.30	Small group	voce/ Skill	
	creteria, adverse effects on the mother					01.03.2023	8.30-9.30	discussion,	assessment	
	and foetus and the management during					12.05.2023	9.30-10.30	Bedside	assessinent	
	pregnancy and labor, and complications of				from gestational	19.05.2023	9.30-10.30	clinics		
						19.03.2023		Cillics		
	diabetes in pregnancy				diabetes in pregnancy		2.30-4.30			
					b) At the end of the	26.07.2023	2.30-4.30			
					session phase III parts I					
					students should be able					
					to define gestational					
					diabetes mellitus					
					c) At the end of the					
					session phase III part I					
					students should be able					
					to describe the					
					pathophysiology of					
					gestational diabetes					
					d) At the end of the					
					session phase III part I					
					students should be able					
					to recognise potential					
					candidates at risk for					
					gestational diabetes					
					e) At the end of the					
					session phase III part II					
					students should be able					
					to list the screening tests					
					for gestationl diabetes					
					f) At the end of the					
					session phase III part II					
					students should beable					
					to list the criteria to					
					recognise overt diabetes					
					g) At the end of the					
					session phase III part II	[		ĺ		
					students should be able					
					to recognise antepartum					
					maternal and fetal					

OG12.4	Define, classify and describe the etiology,	K	KH	Υ	a) At the end of the	05.01.2022	8.30-9.30	Lecture,	Written/ Viva	
0012.4	pathophysiology, diagnosis, investigations,	1	IXII	'	,	07.03.2023	8.30-9.30	Small group	voce/ Skill	
	criteria, adverse effects on the mother and					26.05.2023	9.30-10.30	discussion,	assessment	'
	foetus and the management during					02.08.2023	2.30-4.30	Bedside	assessment	
	pregnancy and labor, and complications of				diseases complicating	02.06.2023	2.30-4.30	clinics		
								Cimics		
	heart diseases in pregnancy				pregnancy					
					b) At the end of the					'
					session phase III part I					'
					students should be able					'
					to describe the					
					physiological					'
					cardiovascular changes					
					in normal pregnancy and					'
					the effect					
					ofcardiovascular					
					changes in women with					'
					heart disease					
					complicating pregnancy					'
					<ul><li>c) At the end of the</li></ul>					
					session phase III part I					'
					students should be able					'
					to list the anatomical and					'
					physiological changes in					
					pregnancy that mimic					
					heart disease					
					d) At the end of the					
					session phase III part I					'
					students should be able					'
					to list the symptoms					'
					signs and diagnostic					'
					methods to identify heart					
					disease in pregnancy					'
					e) At the end of the					
					session phase III part I					
					students should be able					
					to apply the NYHA					
					classification of heart					
					disease					
					f) At the end of the					

OG12.5	Describe the clinical features, detection, effect of pregnancy on the disease and impact of the disease on pregnancy complications and management of urinary	К	KH	Y	a) At the end of the session phase III part II students should be able to define physiological	09.08.2023	Lecture, Small group discussion, Bedside	Written/ Viva voce/ Skill assessment	
	tract infections in pregnancy				changes in renal system during pregnancy		clinics		
					b) At the end of the session phase III part II students should be able				
					to list the hormonal and mechanical changes in pregnancy that				
					precipitate urinary tract infection				
					c) At the end of the session phase III part II students should be able				
					to define asymptomatic bacteriuria				
					d) At the end of the session phase III part II should be able to recognise symptomatic				
					bacteriuria, acute cystitis and pyelonephritis in pregnancy				
					e) At the end of the session phase III part II students should be able				
					to list the most common microorganisms that cause UTI in pregnancy				
					f) At the end of the session phase III part II				

0040.0	Describe the eliminal factories of the time	121	IZLI	l v	a) At the end of the	00.00.00	0.00	II	\\/ \\\\ \\ \\ \\ \\ \\ \\ \\ \\ \\ \\ \	1	
OG12.6	Describe the clinical features, detection,	K	KH	Υ	a) At the end of the	08.03.20	8.30-	Lecture,	Written/ Viva		
	effect of pregnancy on the disease and				session phase III part II	23	9.30	Small group	voce/ Skill		
	impact of the disease on pregnancy				students should be able	16.08.20	2.30-	discussion,	assessment		
	complications and management of liver				to describe the	23	4.30	Bedside			
	disease in pregnancy				physiological changes			clinics			
					that occur in the liver						
					during pregnancy.						
					b) At the end of the						
					session phase III part II						
					students should be able						
					to list the causes of						
					jaundice in pregnancy						
					c) At the end of the						
					session phase III part II						
					students should be able						
					to list the various						
					causes of viral hepatitis						
					in pregnancy						
					d) At the end of the						
					session phase III part II						
					students should be able						
					to describe the mode of						
					spread ,symptoms ,signs						
					and diagnostic methods						
					to identify viral hepatitis						
					in pregnancy						
					e) At the end of the						
					session phase III part II						
					students should be able						
					to list the maternal and						
					fetal complications of						
				[	viral hepatitis in						
				[	pregnancy						
				[	f) At the end of the						
					session phase III part II						
					students should be able						
					to recognise the impact						
					of pregnancy on pre						
					existing viral hepatitis.						

OG12.7	Describe and discuss screening, risk	K	KH	Υ	a) At the end of the	14.03.2023	8.30-9.30	Lecture,	Written/ Viva	
0612.7	factors, management of mother and	Γ.	КΠ	ı ı		02.06.2023	9.30-10.30	Small group	voce/ Skill	
	newborn with HIV					23.08.2023	2.30-10.30			
	newborn with HTV					23.06.2023	2.30-4.30	discussion,	assessment	
					to describe the			Bedside		
					incidence of			clinics		
					PTCT(Parent to child					
					transfusion) of Human					
					immune deficiency					
					virus(HIV)					
					b) At the end of the					
					session phase III part II					
					students should be able					
					to list the routes of					
					transmission of HIV					
					c) At the end of the					
					session phase III part II					
					students should be able					
					to interpret the estimated					
					risk and timing of PTCT					
					in the absence of					
					interventions					
					d) At the end of the					
					session phase III part II					
					students should be able					
					to list the maternal and					
					obstetric risk factors					
					influencing PTCT					
					e) At the end of the					
					session phase III part II					
					students should be able					
					to list the infant risk					
					factors influencing PTCT					
					f) At the end of the					
					session phase III part II					
					students should be able					
					to list the measures to					
					prevent PTCT in					
					antepartum period					
					during labour and					

OG12.8	Describe the mechanism, prophylaxis,	K	KH	Υ	a) At the end of the		8.30-9.30	Lecture,	Written/ Viva		
	fetal complications, diagnosis and					09.06.2023	9.30-10.30	Small group	voce/ Skill		
	management of isoimmunization in				students should be able			discussion,	assessment		
	pregnancy				to list the genotypes of			Bedside			
					Rh negative blood group			clinics			
					b) At the end of the						
					session phase III part II						
					students should be able						
					to describe the pathology						
					of isoimmunisation						
					c) At the end of the						
					session phase III part II						
					students should be able						
					to list the risk factors of						
					isoimmunisation						
					d) At the end of the						
					session phase III part II						
					students should be able						
					to describe the						
					individual manifestations						
					of fetal affection by Rh						
					antibody						
					a) At the end of the						
					e) At the end of the session phase III part II						
					students should be able						
					to list measures to						
					prevent Rh						
					isoimmunisation			ĺ			
					icommunication						
					f) At the end of the						
					session phase III part II						
					students should be able						
					to describe the mode of						
					action,dose and						
					calculation of dose of						
	<u> </u>				Anti-D in massive	_		<u> </u>	<u> </u>		
Topic: La	bour Number of competencies: (05)		Numb	er of comp	etencies: ( 05)	l l	Number of pr	ocedures that	t require certifi	cation : (NII	L)

OG13.1	Enumerate and discuss the physiology of	KH	Υ	a) At the end of the	21.05.2021	8.30-9.30	Lecture,	Theory/Clinic	
	normal labor, mechanism of labor in			session, a phase II	28.05.2021	8.30-9.30	small group	al	
	occipito-anterior presentation; monitoring			MBBS student should be		8.30-9.30	discussion	assessment/	
	of labor including partogram; conduct of			able to describe the	21.03.2023	8.30-9.30	(with	Viva voce	
	labor, pain relief; principles of induction			physiology of normal	22.03.2023	8.30-9.30	models/video		
	and acceleration of labor; management of			labour	30.08.2023	2.30-4.30	s/AV aids,		
	third stage of labor.			b) At the end of the small		2.30-4.30	etc.)		
				group teaching, a Phase		2.30-4.30	,		
				III – Part II MBBS					
				student should be able					
				to enumerate all the					
				steps of mechanism					
				oflabour in occipito					
				anterior presentation					
				c) At the end of the					
				session, Given a					
				mannequin or a maternal					
				pelvis and fetal skull, a					
				Phase III – Part II MBBS					
				student should be able					
				to demonstrate the steps					
				of labour in occipito					
				anterior presentation					
				accurately					
				d) At the end of the small					
				group teaching, a Phase					
				III – Part II MBBS					
				student should be able					
				to draw apartogram					
				given a patient in labour					
				and monitor her vitals.					
				e) At the end of the					
				session, a phase II					
				MBBS student should be					
				able to describe the					
				stages of labour					
				f) At the end of the					
				session, a Phase III –					
				Part II MBBS student				J	

OG13.2	Define, describe the causes,	K	KH	Υ	a) At the end of the	28.03.20	8.30-	Lecture,Small	Thoon/	I	
0613.2	pathophysiology, diagnosis, investigations	, r	KΠ	'	session, a Phase III –	28.03.20	9.30	group	OSCE/		
					Part II MBBS student		9.30		Clinical		
	and management of preterm labor, PROM					29.03.20		discussion,			
	and postdated pregnancy				must know the definition	23		Bedside	assessment/		
					of term, preterm and			clinics	Viva voce		
					post term .						
					b) At the end of the						
					session, a Phase III –						
					Part II MBBS student						
					should be able to						
					enumerate the causes						
					and describe the						
					pathophysiology of						
					preterm labour						
					c) At the end of the						
					session, a Phase III –						
					Part II MBBS student						
					should be able to make						
					a diagnosis of preterm						
					labour given a patient						
					scenario and enumerate						
					the investigations to be						
					done in the patient						
					d) At the end of the						
					session, a Phase III –						
					Part II MBBS student						
					should be able to list all						
					the steps in the						
					principles of						
					management of preterm						
					labour						
					e) At the end of the						
					session, a Phase III –				ĺ		
					Part II MBBS student						
					should be able to define						
					PROM accurately				ĺ		
					f) At the end of the						
					session, a Phase III –						
					Part II MBBS student						

OG13.3	Observe/ assist in the performance of an artificial rupture of membranes	S	SH	N	a) A final year student should be able to show the procedure of ARM on a mannequin b) An intern should assist or observe at least 3 procedures of ARM during his labour room postings			DOAP session, Bedside clinic	Skill assessment		
OG13.4	Demonstrate the stages of normal labor in a simulated environment / mannequin and counsel on methods of safe abortion.		SH	Y	,	20.09.2023		DOAP session	Skill assessment		
OG13.5	Observe and assist the conduct of a normal vaginal delivery	S	Р	Υ	a) Able to demonstrate conduct of normal labour in a mannequin			Log book	10		
Topic: Ab	normal Lie and Presentation;		Numb	per of comp	etencies: ( 04)	1	Number of pr	ocedures that	require certifi	cation : (NI	L)

G14.1	Enumerate and discuss the diameters of	K	KH	Y	a) At the end of the	04.06.2021	8.30-9.30	Lecture,	Written/ Viva	Human
	maternal pelvis and types				DOAP session, a Phase	04.04.2023	8.30-9.30	Small group	voce/ Skill	Anatomy
					III – Part 1 MBBS	03.12.2021	2.30-4.30	discussion	assessment	
					student should be able	16.06.2023	9.30-10.30	DOAP		
					to enumerate all the			session,		
					diameters of maternal			Bedside clinic		
					pelvis					
					b) At the end of the					
					session, a phase II					
					MBBS student should					
					know all the types of					
					maternal pelvis and					
					should be able to list the					
					normal diameters in a					
					gynaecoid pelvis					
					c) At the end of the					
					session, a Phase III –					
					Part II MBBS student					
					should be able to					
					diagnose cephalopelvic					
					disproportion and					
					describe its					
					management					

00440	Discuss the meschanism of manner 11.1	1/	1/1.1	V	a\	05 04 0000	0.00.000	Lastine	Marita and A.P.	
OG14.2	Discuss the mechanism of normal labor,	K	KH	Y					Written/ Viva	
	Define and describe obstructed labor, its					23.06.2023			voce/ Skill	
	clinical features; prevention; and				Part II MBBS student				assessment	
	management				should be able			DOAP		
					todescribe the			session,		
					mechanism of normal			Bedside clinic		
					labour with 75%					
					accuracy					
					<li>b) At the end of the</li>					
					session, a Phase III –					
					Part II MBBS student					
					should be able todefine					
					obstructed labour and					
					list the causes of					
					obstructed labour					
					c) At the end of the					
					session, a Phase III –					
					Part II MBBS student					
					should be able to list at					
					least 5 signs of					
					obstructed labour					
					d) At the end of the					
					session, a Phase III –					
					Part II MBBS student					
					should be able toexplain					
					prevention of obstructed					
					labour					
					e) At the end of the					
					session, a Phase III –					
					Part II MBBS student					
					should be able todiscuss					
					the principles of					
					management of an			ĺ		
					obstructed labour with					
					50% accuracy					
										i

OG14.3	Describe and discuss rupture uterus,	K	KH	Υ	a) At the end of the	11.04.2023	8.30-9.30	Lecture,	Written/ Viva	
	causes, diagnosis and management.				session, a Phase III -	30.06.2023	9.30-10.30	Small group	voce/ Skill	
					Part II MBBS student			discussion	assessment	
					should be able			DOAP		
					toenumerate the causes			session,		
					of rupture of uterus			Bedside clinic		
					b) At the end of the					
					session, a Phase III –					
					Part II MBBS student					
					should be able					
					todescribe the clinical					
					features of rupture					
					uterus					
					<ul><li>c) At the end of the</li></ul>					
					session, a Phase III –					
					Part II MBBS student					
					should be able					
					todescribe the					
					management of rupture					
					uterus					

OG14.4	Describe and discuss the classification;	K	KH	Υ	a) At the end of the	12.04.2023	8.30-9.30	Lecture,	Written/ skill		
	diagnosis; management of abnormal labor				session, a Phase III –	18.04.2023	8.30-9.30	Small group	assessment		
					Part II MBBS student	19.04.2023	8.30-9.30	discussion,			
					should be able	25.04.2023	8.30-9.30	Bedside			
					todescribe the	07.07.2023	8.30-9.30	clinics			
					mechanism and conduct		8.30-9.30				
					of labour in breech	03.11.2023	8.30-9.30				
					presentation						
					b) At the end of the						
					session, a Phase III –						
					Part II MBBS student						
					should be able to						
					describe the mechanism						
					and conduct of labour in						
					occipito posterior						
					presentation						
					c) At the end of the						
					session, a Phase III –						
					Part II MBBS student						
					should be able						
					todescribe the						
					mechanism and conduct						
					of labour in face						
					presentation						
					d) At the end of the						
					session, a Phase III –						
					Part II MBBS student						
					should be able						
					todescribe the						
					mechanism of labour in						
					transverse lie, oblique						
					lie, brow presentation			1			
					and compound			1			
					presentation						
					e) At the end of the						
					session, a Phase III –						
					Part II MBBS student			1			
					should be able tolist the						
Tonic: O	Derative obstetrics		Numh	er of comp	types and management etencies: (02)		Number of n	rocedures tha	t require certifi	ication · (NII	1)
T. Opic. Of	Jointh obstetries		Hulli	o oomp	0.0110103. ( 02)	Number of procedures that require certification : (NIL)				-,	

OG15.1	Enumerate and describe the indications	S	KH	Υ	a) At the end of the	02.02.2022	8.30-9.30	Lecture,	Written/ skill	
0010.1	and steps of common obstetric		1411	·	session, a Phase III –	26.04.2023	8.30-9.30	Small group	assessment	
	procedures, technique and complications:					02.05.2023	8.30-9.30	discussion,	accoccinion	
	Episiotomy, vacuum extraction; low				should be able to list few		2.30-4.30	seminars		
	forceps; Caesarean section, assisted				indications for	04.10.2023	2.30-4.30	Schillars		
	breech delivery; external cephalic version;				episiotomy	04.10.2023	2.50 4.50			
	cervical cerclage				b) At the end of the					
	Cervical cerciage				session, a Phase III –					
					Part 1 MBBS student					
					should be able to					
					describe the steps of					
					mediolateral episiotomy					
					c) At the end of the					
					session, a Phase III –					
					Part 1 MBBS student					
					should know all the					
					types of episiotomy					
					incisions					
					d) At the end of the					
					session, a Phase III –					
					Part 1 MBBS student					
					should be able to					
					enumerate the					
					complications of					
					episiotomy					
					e) At the end of the					
					session, a Phase III –					
					Part II MBBS student					
					should be able tolist					
					atleast 5 indications for					
					operative vaginal					
					delivery					
					f) At the end of the					
					,			1		
					session, a Phase III – Part II MBBS student			1		
					should know all the			1		
					conditions to be fulfilled					
					for operative vaginal					
					delivery		1			

episiotomy in a simulated environment. – including - CS, Forceps, vacuum extraction, and breech deliveryObserve/Assist in operative obstetrics cases  Topic: Complications of the third stage	Numb	per of comp	atleast 10 episiotomies b) Should demonstrate the correct suturing technique in a simulated environment c) Observe the steps of cesarean section d) Observe atleast 2 operative vaginal deliveries e) Observe atleast 2 breech extractions	Number	of procedures that	require certifi	cation · (NII	
				Tulli 501	o. p. oceani oo mat			<del>-,</del>

OG16.1	Enumerate and discuss causes,	К	KH	Υ	a) At the end of the	03.05.2023	8.30-9.30	Lecture,	Written/ skill	
0010.1	prevention, diagnosis, management,	'`	IXII			09.05.2023	8.30-9.30	Small group	assessment	
	appropriate use of blood and blood					21.07.2023	8.30-9.30	discussion,	assessificin	
	products in postpartum haemorrhage				should be able		8.30-9.30	Bedside		
	products in postpartum naemonnage				todescribe the steps in	1.10.2023	2.30-4.30	clinics		
						1.10.2023	2.30-4.30	Cillics		
					active management of					
					third stage of labour					
					b) At the end of the					
					session, a Phase III –					
					Part II MBBS student					
					should be able					
					toenumerate the causes					
					of PPH					
					c) At the end of the					
					session, a Phase III –					
					Part II MBBS student					
					should be able					
					todescribe how to					
					prevent PPH					
					d) At the end of the					
					session, a Phase III –					
					Part II MBBS student					
					should be able					
					todescribe how to					
					diagnose atonic PPH					
					e) At the end of the					
					session, a Phase III –					
					Part II MBBS student					
					should be able toable to					
					,					
					or blood components in					
1					PPH management					
					describe the causes of traumatic PPH and its management f) At the end of the session, a Phase III – Part II MBBS student should know the appropriate use of blood					

OG16.2	Describe and discuss uterine inversion –	К	KH	Υ	a) At the end of the			Lecture,	Written/ Viva	
00.0.2	causes, prevention, diagnosis and				session, a Phase III –			Small group	voce	
	management.				Part II MBBS student			discussion,	1.000	
	a.iagoai				should be able			Bedside		
					todescribe the degrees			clinics		
					of uterine inversion			Omnos		
					b) At the end of the					
					session, a Phase III –					
					Part II MBBS student					
					should be able toknow					
					the causes of uterine					
					inversion					
					c) At the end of the					
					session, a Phase III –					
					Part II MBBS student					
					should be able to					
					describe how to prevent					
					inversion during the					
					conduct of normal labour					
							8.30-9.30			
					session, a Phase III –	11.10.2023	2.304.30			
					Part II MBBS student					
					should be able to					
					describe the signs and					
					symptoms of uterine					
					inversion					
					e) At the end of the					
					session, a Phase III –					
					Part II MBBS student					
					should be able to					
					describe the					
					management of					
					inversion of uterus					
					f) At the end of the					
					session, a Phase III –					
					Part II MBBS student					
					should be able to					
					describemanagement of					
					retained placenta and					

00400	I In. " 1	17.10	171.1			-\ At the 1 (1)	40.05.0000	0.00.000		1 (	VA/-211 /	
OG16.3	Describe and	K/S	KH	Υ		a) At the end of the		8.30-9.30		Lecture,	Written/	
	discuss causes,					session, a Phase III –	04.08.2023	8.30-9.30		Small group	skill	
	clinical features,					Part II MBBS student				discussion,	assessme	
	diagnosis,					should be able to define				Bedside	nt/ Viva	
	investigations;					IUGR and its types				clinics	voce	
	monitoring of					b) At the end of the						
	fetal well-being,					session, a Phase III –						
	including					Part II MBBS student						
	ultrasound and					should be able to list the						
	fetal Doppler;					common causes of						
	principles of					IUGR						
	management;					c) At the end of the						
	prevention and					session, a Phase III –						
	counselling in					Part II MBBS student						
	intrauterine					should be able to know						
	growth					the clinical features of						
	retardation					IUGR						
						d) At the end of the						
						session, a Phase III –						
						Part II MBBS student						
						should be able to identify						
						IUGR in a patient with						
						gross IUGR clinically						
						e) At the end of the						
						session, a Phase III –						
						Part II MBBS student						
						should be able to						
						describe the						
						management of IUGR in						
						<37 week gestation and						
						how to follow up the						
						patient with USG						
						f) At the end of the						
						session, a Phase III –						
	1 1					Part II MBBS student						
						should be able to						
						describe the Doppler						
	1 1					findings in a women with						
						IUGR						
Topic: La	ctation			Numb	er of comp	etencies: ( 03)		Number of pr	ocedures that	require certif	ication : (NI	L)
OG17.1	Describe and discuss the phy	vsiology of	K	KH	Υ	a) At the end of session,	11.06.2021	8.30-9.30	Lecture,	Written/ Viva		
] " " " "	lactation	, 5.0.09 0	'`	1311	•	Phase II Students must	1.1.00.2021		Small group	voce		
	iaotation					be able to discuss the			discussion	1		
	1					physiology of lactation.			aiscussion			
	1					priysiology of factation.						
	1											
Ī	1						I			l		I

OG17.2	Counsel in a simulated environment, care of the breast, importance and the technique of breast feeding	S/A/C	SH	Y		17.12.2021 18.10.2023	2.30-4.30 2.30-4.30	DOAP session	Skill assessment	
OG17.3	Describe and discuss the clinical features, diagnosis and management of mastitis and breast abscess	К	КН	Y	a) At the end of session, Phase III Part II students must be able to list the clinical features and management of mastitis and breast abscess with 100% accuracy. b) At the end of session, Phase III Part II students must be able to differentiate mastitis and breast abscess c) At the end of session, Phase III Part II students must be able to understand management of other breast problems in puerperium d) At the end of session, Phase III Part II students must be able to understand methods of Lactation supression		8.30- 9.30	Lecture, Small group discussion	Written/ Viva voce	

Topic: C	are of the new born		Numb	er of comp	etencies: ( 04)	1	Number of pr	ocedures tha	t require certifi	cation : (NI	L)
OG18.1	Describe and discuss the assessment of maturity of the newborn, diagnosis of birth asphyxia, principles of resuscitation, common problems.	К	КН	Y	a) At the end of session, Phase III Part II students must be able to discuss about maturity of newborn. b) At the end of session, Phase III Part II students must be able to recognize birth asphyxia, and describe the principles of resuscitation with charts.	17.05.2023	8.30-9.30 2.30-4.30	Lecture, Small group discussion	Written/ Viva voce		
OG18.2	Demonstrate the steps of neonatal resuscitation in a simulated environment	S	SH	Y	<ul> <li>a) At the end of session, Phase III Part II students must be able to present the steps of neonatal resuscitation.</li> </ul>	25.10.2023	8.30-9.30 2.30-4.30	DOAP session	Skill assessment		
OG18.3	Describe and discuss the diagnosis of birth asphyxia	К	КН	Y	a) At the end of session, Phase III Part II students must be able to describe and discuss the diagnosis of birth asphyxia with 100% accuracy.		8.30-9.30 2.30-4.30	Lecture, Small group discussion	Written/ Viva voce		

OG18.4	Describe the principles of resuscitation of	K	KH	Y	<ul> <li>a) At the end of session,</li> </ul>			Lecture,	Written/ Viva		
	the newborn and enumerate the common				Phase III Part II students			Small group	voce		
	problems encountered				must be able to discuss			discussion			
					the principles of						
					resuscitation of newborn						
					using standard						
					resuscitation charts.						
					b) At the end of session,						
					Phase III Part II students	23.05.2023	8.30-9.30				
					must be able to list the	08.11.2023	2.30-4.30				
					common problems						
					encountered during						
					resuscitation						
Topic: No	rmal and abnormal puerperium.		Numb	er of comp	etencies: ( 04)	١	lumber of pr	ocedures that	require certifi	cation : (NI	L)

OG19.1	Describe and discuss the physiology of	K	KH	Υ	a) At the end of session,	18.06.20	8.30.9.	Lecture,	Written/ Viva	
06 19.1	puerperium, its complications, diagnosis		NΠ	'	phase 2 Students must	21		Small group	voce	
	and management; counselling for				be able to define	25.06.20		discussion,	voce	
						23.00.20		Bedside		
	contraception, puerperal sterilization				puerperium	۷۱		clinics		
					b) At the end of session,			clinics		
					phase 2 Students must					
					be able to discuss about					
					the changes occurring in					
					the immediate post natal					
					period					
					c) At the end of session,					
					phase 2 Students must					
					be able to discuss about					
					the anatomical and					
					physiological changes in					
					the genital organs,					
					female reproductive tract					
					in the puerperal period.					
					d) At the end of session,					
					phase 2 Students must					
					be able to discuss about					
					the anatomical and					
					physiological changes in					
					the other organ systems.					
					e) At the end of session,					
					phase 2 Students must					
					be able to discuss about					
					the management of					
					puerperium – maternal					
					monitoring, diet, care of					
					perineum, care of bowel					
					and bladder.					
					f) At the end of session,					
					phase 2 Students must					
					be able to discuss about					
					the importance of breast					
					feeding and the care of					
					the breast.					
1					<ul> <li>a) At the end of session.</li> </ul>					

OG19.2	Counsel in a simulated environment, contraception and puerperal sterilisation	S/A/C	SH	Y	a) At the end of session, phase 3 part 1 Students must be able to counsel about the temporary and permanent methods of contraception b) At the end of session, phase 3 part 1 Students must be able to counsel the patients for puerperal sterilization, in a multiparous woman		2.30-4.30	session	Skill assessment	Communit
OG19.3	Observe/ assist in the performance of tubal ligation	S	КН	Y	a) At the end of session, phase 3 part 2 Students must observe/assist in the performance of tubal ligation ( phase III)	23	2.30-4.30	session, intraoperative	Skill assessment	

OG19.4	Enumerate the indications for, describe	S	SH	Υ	<ul> <li>a) At the end of session,</li> </ul>			DOAP	Skill		
	the steps in and insert and remove an				phase 3 part 2 Students			session	assessment		
	intrauterine device in a simulated				must be able to						
	environment				enumerate the						
					indications and						
					contraindications of						
					intrauterine device						
					<ul><li>b) At the end of session,</li></ul>						
					phase 3 part 2 students						
					must be able to counsel						
					the patients for						
					intrauterine device						
					<ul><li>c) At the end of session,</li></ul>						
					phase 3 part 2 students						
					must be able to discuss						
					about the side effects	45 44 0000	20 4 20				
					and complications of	15.11.2023	2.30-4.30				
					intrauterine device.						
					d) At the end of session,						
					phase 3 part 2 students						
					must be able to describe						
					and demonstrate the						
					steps of insertion and						
					removal of intrauterine						
					device in a simulated						
					environment.						
Topic: M	edical termination of pregnancy Number		Numb	er of comp	etencies: ( 03)	N	lumber of pr	ocedures that	at require certif	ication : (NI	L)
	etencies: (03) Number of procedures that				, ,		•		•	`	•

OG20.1	Enumerate the indications and describe and discuss the legal aspects, indications, methods for first and second trimester MTP; complications and management of complications of Medical Termination of Pregnancy	K S/A/C	KH	Y	a) At the end of session, phase 3 part 2 students must be able to enumerate the indications for MTP b) At the end of session, phase 3 part 2 students must be able to describe and discuss about the legal aspects of MTP c) At the end of session, phase 3 part 2 students must be able to describe about the MTP act d) At the end of session, phase 3 part 2 students must be able to discuss about the methods for the first and second trimester MTP e) At the end of session, phase 3 part 2 students must be able to discuss about the complications of MTP f) At the end of session, phase 3 part 2 students must be able to discuss about the complications of MTP f) At the end of session, phase 3 part 2 students must be able to discuss about the management of complications of MTP	24.05.20 23	Lecture, Small group discussion	Written/ Viva voce	Forensic
	informed consent to a person wishing to undergo Medical Termination of Pregnancy	27. 3 2			phase 3 part 2 students must be able to administer informed consent to a person wishing to undergo MTP		session	assessment	Medicine

OG20.3	Discuss Pre-conception and Pre Natal Diagnostic Techniques (PC& PNDT) Act 1994 & its amendments	К	K/KH	Y	a) At the end of session, phase 3 part 2 students must be able to discuss about the PCNDT Act b) At the end of session, phase 3 part 2 students must be able to discuss about the PCNDT Act and its amendments c) At the end of session, phase 3 part 2 students must be able to discuss about the objectives of PCNDT Act	24.05.20 23	8.30- 9.30	Lecture, Small group discussion	Written/Viva voce		Forensic Medicine
Topic: Co	ontraception		Numb	er of comp	petencies: ( 02)	, n	lumber of p	rocedures that	t require certifi	cation : (NI	L)
OG21.1	Describe and discuss the temporary and permanent methods of contraception, indications, technique and complications; selection of patients, side effects and failure rate including Ocs, male contraception, emergency contraception and IUCD	К	КН	Y	a) At the end of session, phase 2 students will be able to understand the eligibility criteria for prescription of contraception b) At the end of session, phase 3 part 2 students will be able to Take a history and counsel	30.05.2023 31.05.2023 06.06.2023 11.08.2023 18.08.2023	8.30-9.30 8.30-9.30 8.30-9.30 8.30-9.30 8.30-9.30 8.30-9.30 2.30-4.30	Lecture, Small group discussion, Bedside clinics	Written/ Viva voce/ Skill assessment		Community medicine
OG21.2	Describe & discuss PPIUCD programme	K	к/кн	Y	a) At the end of session, phase 3 part 2 students will be able to describe the timing and technique of insertion of PPIUCD b) At the end of session, phase 3 part 2 students will be able to describe advantages and complications of PPIUCD	31.05.20 23	8.30- 9.30	Lecture, Small group discussion	Written/Viva voce		

Topic: V	aginal discharge		Numb	er of comp	etencies: ( 02)	Nι	ımber of p	rocedures tl	nat require certi	fication : (N	IL)
OG22.1	Describe the clinical characteristics of physiological vaginal discharge.	K	КН	Y	a) At the end of the session, phase 2 student must be able to describe the characteristics of physiological vaginal discharge. b) At the end of the session, phase 2 student must be able to distinguish between physiological and pathological discharge.	09.07.20 21	8.30- 9.30	Lecture	Theory		

OG22.2 Describe and discuss the etiology (with special emphasis on Candida, T. vaginalis, bacterial vaginosis), characteristics, clinical diagnosis, investigations, genital hygiene, management of common causes and the syndromic management	К	КН	Y	a) At the end of the session, phase 2 student must be able to distinguish characteristics of different types of vaginal discharge namely bacterial vaginosis, trichomoniasis, candidiasis etc in a patient with vaginal discharge b) At the end of the	16.07.2021 31.12.2021	8.30-9.30 2.30-4.30	Lecture, Bedside clinics	Written/ Viva voce/ Skill assessment		
				Should be able to identify the etiological agent causing each infection depending upon the characteristics of different types of vaginal discharge c) At the end of the session, phase2 student Should be able to enumerate investigations to be performed in a patient with pathological discharge d) At the end of the session, phase2 student Should be able to arrive at the most probable diagnosis when given the clinical characteristics and investigation reports of a specific patient with the complaint of vaginal						
Topic: Normal and abnormal puberty		Numb	er of comp	discharge etencies: ( 03)	1	Number of p	cocedures that	t require certifi	cation : (NIL	-)

						-				
OG23.1	Describe and discuss the physiology of puberty, features of abnormal puberty, common problems and their management	К	КН	Y	a) At the end of session, phase 2 students will be able to Describe anatomy and physiology of the prepubertal girl b) At the end of session, phase 2 students will be able to Explain normal puberty and changes that occur during puberty c) At the end of session, phase 2 students will be able to Explain the features of abnormal puberty, d) At the end of session, phase 2 students will be able to Enlist common problems of puberty and their management e) At the end of session, phase 2 students will be able to list out the abnormalities in puberty f) At the end of session, phase 3 part 1 students will be able to Describe	23.07.20 21 09.02.20 22	9.30	Lecture, Small group discussion, Bedside clinics	Written/ Viva voce	
					able to Explain the features of abnormal puberty, d) At the end of session, phase 2 students will be able to Enlist common problems of puberty and their management e) At the end of session, phase 2 students will be able to list out the abnormalities in puberty f) At the end of session, phase 3 part 1 students					

OG23.2	Enumerate the causes of delayed puberty.  Describe the investigation and management of common causes	K	КН	Y	a) At the end of session, phase 3 part 1 students will be able to Evaluate a patient with delayed puberty b) At the end of session, phase 3 part 1 students will be able to Workupa case of delayed puberty and to suggest appropriate management plan	16.02.20 22		Lecture, Small group discussion	Written/ Viva voce		
OG23.3	Enumerate the causes of precocious puberty	К	К	N	a) At the end of session, phase 3 part 1 students will be able to enumerate the causes of precocious puberty b) At the end of session, phase 3 part 1 students will be able to workupa case of precocious puberty and to suggest appropriate management plan	16.02.20 22		Lecture, Small group discussion	Written/ Viva voce		
Topic: Ab	normal uterine bleeding		Numb	er of comp	etencies: ( 01)	N	umber of pr	ocedures that	require certifi	cation : (NII	L)

AUBindifferent age groups f) At the end of session, phase 3 part 2 students will be able to Describe the principles of uterine and endometrial assessment using pelvic ultrasound, endometrial biopsy and hysteroscopy g) At the end of session, phase 3 part 2 students  Number of competencies: (01)
Topic: Amenorrhea Number of competencies: (01) Number of procedures that require certification: (NIL)

Topic: Genital injuries and fistulae  Number of competencies: (02)  Number of pro-
,

OG26.1	Describe and discuss the	K/S	KH	Υ	a) At the end of session,	21.06.20	8.30-	Lecture,	Written/ Viva		
	etiopathogenesis, clinical features;				phase 3 part 2 students	23	9.30	Small group	voce		
	investigation and implications on health				will be able to describe			discussion			
	and fertility and management of				etiopathogenesis of						
	endometriosis and adenomyosis				endometriosis and						
					adenomyosis						
					b) At the end of session,						
					nhase 3 nart 2 students						
OG26.2	Describe the causes, prevention, clinical	K	KH	N	a) At the end of session,	27.06.20	8.30-	Lecture,	Written/ Viva		General
	features, principles of management of				phase 3 part 2 students	23	9.30	Small group	voce		Surgery
	genital injuries and fistulae				must be able to describe	28.06.20		discussion			
					causes and preventive	23					
					aspects for vesico						
Topic: Ge	enital infections		Numb	er of comp	etencies: ( 04)	Number of procedures that require certification : (NIL)					

OG27.1	Describe and discuss the etiology,	K	KH	Y	a) At the end of session,	02.03.20	8.30-	Lecture,	Written/ Viva		
0027.1	pathology, clinical features, differential	'`	1311		phase 3 part 2 students	22	9.30	Small group	voce		
	diagnosis, investigations, management				must be able to take a	04.07.20	0.00	discussion	1		
	and long term implications of sexually				sexual history	23					
	transmitted infections				withoutcausing	11.07.20		ĺ			
					embarrassment and in	23		ĺ	1	[	
					non-judgmental way.	23		ĺ			
					b) At the end of session,			ĺ			
					phase 3 part 2 students			ĺ			
					should be aware						
					syndromic Approach to						
					STI Testing which			ĺ			
					include Abnormal			ĺ			
					Vulvovaginal			ĺ			
					Symptoms,Pelvic Pain,						
					Male Urethral Discharge:			ĺ			
					Dysuria Orchitis, Genital			ĺ			
					Lumps,Genital			ĺ			
					Ulceration.			ĺ			
					c) At the end of session,						
					phase 3 part 2 students						
					must be able to describe			ĺ			
					and discuss the etiology,			ĺ			
					pathology, clinical						
					features, differential			ĺ			
					diagnosis of various			ĺ			
					STIs			ĺ			
					d) At the end of session,						
					phase 3 part 2 students						
					must be able to suggest			ĺ			
					investigations,			ĺ			
					management for			ĺ			
					common STIs like			ĺ			
					syphilis,chlamydia,gonor						
					rhea,herpes,LGV,chancr						
					oid						
					e) At the end of session,			ĺ			
					phase 3 part 2 students			ĺ			
					must be able to discuss				<u> </u>	<u> </u>	
OG27.2	Describe and discuss the etiology,	K	KH	Υ	a) At the end of session,	09.03.20	8.30-	Lecture,	Written/ Viva		
	pathology, clinical features, differential				phase 3 part 2 students	22	9.30	Small group	voce		
	diagnosis, investigations, management				must be able to describe	18.07.20		discussion			
	and long term implications of genital				and discuss the	23					
	tuberculosis				Incidence, etiology,						
					pathology, clinical			ĺ			
					features, Mode of			ĺ			
					caread differential						

	_										
OG27.3	Describe and discuss the etiology,	K	KH	Υ	<ul> <li>a) At the end of session,</li> </ul>	18.07.20	8.30-	Lecture,	Written/ Viva		
	pathology, clinical features, differential				phase 3 part 2 students	23	9.30	Small group	voce		
	diagnosis, investigations, management				must be able to Describe			discussion			
	and long term implications of HIV				and discuss the etiology,						
					pathology, clinical						
					features,differential						
					diagnosis, investigations,						
					management and						
					longtermimplications of						
					HIV						
					b) At the end of session,						
					phase 3 part 2 students						
					must be able to Counsel						
					regarding prevention of						
					spreading of						
					HIVrespecting their						
					confidentiality and dignity						
					c) At the end of session,						
					phase 3 part 2 students						
					must be able to Counsel						
					the couple during						
					pregnancy and						
					breastfeeding to						
					minimize the spreading						
					of virus to newborn						
					d) At the end of session,						
					phase 3 part 2 students						
					must be able to discuss						
					the Precautions to						
					prevent						
					occupationaltransmissio						
					n of HIV						
					e) At the end of session,						
					phase 3 part 2 students						
					must be able to enlist						
					Gynecological						
									1		
					symptomatology in HIV						
					patients						
	1							1	1	I	1

OG27.4	Describe and discuss the etiology,	K	KH	Y	a) At the end of session,	16.03.2022	8.30-9.30	Lecture,	Written/ Viva		
	pathology, clinical features, differential				phase 3 part 2 students must			Small group	voce		
	diagnosis, investigations, management				be able to describe			discussion			
	and long term implications of Pelvic				anddiscuss definition,Risk						
	Inflammatory Disease				factors, Protective						
					factors, Microbiology, Mode of						
					affection,Pathology,clinical						
					features,Signs,Clinical						
					diagnostic criteriaof						
					PIDdiagnosis, differential						
					diagnosis,complications and						
					treatmentof acute and						
					chronicPID						
					b) At the end of session,						
					phase 3 part 2 students must						
					be able to evaluate a patient						
					with acute abdomen and						
					write a management plan						
					keeping infectious and						
					noninfectious causes						
Topic: Inf	Leftility Number of competencies:(04)		Numh	er of com	l petencies: ( 04)	,	Number of pr	ocedures that	require certifi	cation · (NI	)
1	or anny realistic or competendes.(04)			o. oomp	,0.0.10.00. ( 0 .)	•	tannosi oi pi	oodaa.oo iiidi	. oqu o oci ili	Jan. 1111	-,

OG28.1	Describe and discuss the common	K	KH	Y At the end of session, phase 01.08.2023 8.30-9.30 Lecture, Written/ Viva	
OG26.1	causes, pathogenesis, clinical features,	IX.	IXII	3 part 2 students will be able 08.08.2023 8.30-9.30 seminars, voce	
				to discuss epidemiology of 22.09.2023 8.30-9.30 Bedside	
	differential diagnosis; investigations;				
	principles of management of infertility –			subfertility clinics	
	methods of tubal patency, ovulation			b) At the end of session,	
	induction, assisted reproductive			phase 3 part 2 students will	
	techniques			be able to list the causes of	
				male infertility in a structured	
				way	
				c) At the end of session,	
				phase 3 part 2 students will	
				be able to discuss about the	
				analysis of normal seminal	
				fluid and the definitions of	
				male subfertility	
				d) At the end of session,	
				phase 3 part 2 students will	
				be able to demonstrate a	
				systematic approach to the	
				evaluation of individual cases	
				of male infertility	
				e) At the end of session,	
				phase 3 part 2 students will	
				be able toexplain the	
				treatment options for male	
				infertility  t) At the and of easier	
				f) At the end of session,	
				phase 3 part 2 students will	
				be able to discuss the	
				different causes for female	
				factor subfertility	
				g) At the end of session,	
				phase 3 part 2 students will	
				be able to define the	
				physiology of ovulation	
				h) At the end of session,	
				phase 3 part 2 students will	
				be able to demonstrate the	
				basic knowledge of the	

OG28.2	Enumerate the assessment and restoration of tubal latency	К	К	N	a) At the end of session, phase 3 part 2 students will be Able to describe the different types of tests of tubal patency b) At the end of session, phase 3 part 2 students will be Describe the different management options available for tubal factor infertility	15.09.2023	Lecture, seminars, Bedside clinics	Written/ Viva voce	
OG28.3	Describe the principles of ovulation induction	К	КН	Y	a) At the end of session, phase 3 part 2 students will be Able to describe the different types of tests of ovulation b) At the end of session, phase 3 part 2 students will be be able to describe the appropriate ovulation induction treatment c) At the end of session, phase 3 part 2 students will be describe the success and complications of ovulation induction	15.09.2023	Lecture, seminars, Bedside clinics	Written/ Viva voce	

OG28.4 E	numerate the various Assisted	K	K	N	<ul> <li>a) At the end of session,</li> </ul>	22.08.2023	8.30-9.30	Lecture,	Written/ Viva		
R	Reproduction Techniques				phase 3 part 2 students will			seminars,	voce		
					be Describe the principles			Bedside			
					and different methods of			clinics			
					assisted reproduction						
					treatments						
					b) At the end of session,						
					phase 3 part 2 students will						
					be Describe the						
					complications associated						
					with assisted reproduction						
					treatments						
					<ul><li>c) At the end of session,</li></ul>						
					phase 3 part 2 students will						
					be Summarise the outcomes						
					and success of the different						
					treatments						
Topic: Uterir	ine fibroids		Numb	er of comp	etencies: ( 01)	N	lumber of pr	ocedures that	require certifi	cation : (NI	L)
				·			•		-	`	-

OG29.1	Describe and	K/A/C	KH	Υ	Lecture,	a) At the end of the session,	23.03.2022	8.30-9.30	Theory/			
	discuss the			]	Bedside		29.08.2023	8.30-9.30	OSCE/			
	etiology;				clinics	able to discuss aetiology and		8.30-9.30	Clinical			
	pathology;					explain pathology of a fibroid			Assessment/			
	clinical features;					b) At the end of the session,			Viva voce			
	differential					phase 2 student must be						
	diagnosis;					Able to list out all the clinical						
	investigations;					features in a patient with						
	principles of					fibroid						
	management,					c) At the end of the						
	complications of					session,phase 2 &3 student						
	fibroid uterus					must be Able to list out all						
						the complications secondary						
						to fibroid uterus						
						d) At the end of the						
						session,phase 3 student						
						must be Able to enumerate						
						investigations available to						
						diagnose fibroid uterus						
						e) At the end of the						
						session,phase 3 student						
						Able to discuss principles of						
						management and various						
						treatment options like						
						medical,surgical and						
						minimally invasive						
						procedures in a patient with						
						fibroid						
						f) At the end of the session,						
						phase 2 & 3 student must						
						be able to demonstrate						
						examination of a palpable		1				
						mass in a systematic manner						
						in a given patient.						
						g) At the end of the						
						session,phase2&3student		1				
						must be able to distinguish						
Tonic: PCOS	and hirsutism			Numi	her of com	between a uterine and petencies: ( 01)		l Jumber of pr	ocedures that	require certifi	cation · (NIII	1
Topic. FC03	สเเน เมเอนแอไป			Nulli	oei oi com	petericies. ( U1)	"	adilibel of br	ocedures triat	require certifi	cauon . (Mil	-1

Describe and discuss the	K/A/C	KH	Y	a) At the end of the session,	30.03.2022	8.30-9.30	Lecture	Theory/		
etiopathogenesis; clinical features;				phase 3 student will be able	05.09.2023			OSCE/		
differential diagnosis; investigations;				to understand in detail and				Clinical		
management, complications of PCOS				discuss the etiopathogenesis				Assessment/		
				of PCOS.				Viva voce		
				b) At the end of the session,						
				phase 3 student Must be						
				able to list out clinical						
				features and complications						
				secondary to PCOS in						
				different age groups						
				sequentially.						
				c) At the end of the session,						
				Given a set of investigations						
				phase 3 student must be						
				able to diagnose PCOS and						
				provide differential diagnosis.						
				d) At the end of the session,						
				phase 3 student Must be						
				able to enumerate						
				management options in						
				PCOS depending upon their						
				age group and complaints.						
				e) At the end of the session,						
				phase 3 student will be Able						
				to counsel patient with						
				PCOS, regarding long term						
				complications and also						
				emphasize about life style						
				modifications						
								I	i i	

OG30.2	Enumerate the causes and describe the	K	KH	N	a) At the end of the session	12.09.2023	8.30-9.30		Theory/		
	investigations and management of				phase 3 student must be				OSCE/		
	hyperandrogenism				able to summarize androgen				Clinical		
					metabolism in a female				Assessment/		
					b) At the end of the session				Viva voce		
					phase 3 student must be						
					able to List out causes of						
					hirsutism and investigations						
					to be performed in a patient						
					with complaints of hireutism						
Topic: Ut	erine prolapse		Numb	ber of compe	etencies: ( 01)	l	Number of pro	cedures that	require certifi	cation : (NI	L)

OG31.1	Describe and discuss the etiology, classification, clinical features, diagnosis, investigations, principles of management and preventive aspects of prolapse of uterus	K/S	КН	Y	Lecture, small group discussion , Bedside clinics	session phase 2 student must be Able to describe the muscles and	19.09.2023 26.09.2023 10.11.2023	8.30-9.30 8.30-9.30 8.30-9.30 2.30-4.30	Written/ Viva voce/ Skill assessment			
Topic: Menopause				Nume	nor of comm	Should be able to discuss preventive etencies: (02)		Number of T	rocedures that	roquiro oc-titi	ootion : (NIII	
. Spio. Meliopause	•			Hulli	oo oomp	0.05.00. ( 02)	'	Tallibor Of Pi	Journal of Hat	. Squii S GGI IIII	Janon . (Mil	-,

OG32.1	Describe and discuss the physiology of	K	KH	Y	a) At the end of session,	30.03.2022	8.30-9.30	Lecture,	Written/ Viva	
0632.1		^	КΠ	ı			8.30-9.30			
	menopause, symptoms, prevention,				·			small group		
	management and the role of hormone				will be able to	17.11.2023	8.30-9.30	discussion,	assessment	
	replacement therapy.				Understand the			Bedside		
					pathophysiology of			clinics		
					menopause					
					b) At the end of session,					
					phase 3 part 2 students					
					will be able to determine					
					the different stages of					
					menopause					
					<ul><li>c) At the end of session,</li></ul>					
					phase 3 part 2 students					
					will be able to discuss					
					the symptoms of					
					menopause- acute					
					symptoms, medium term					
					symptoms and long term					
					symptoms					
					<ul> <li>d) At the end of session,</li> </ul>					
					phase 3 part 2 students					
					will be able to discuss					
					the different options,					
					route, dose and different					
					regimens of hormone					
					replacement therapy					
					(HRT)					
					e) At the end of session,					
					phase 3 part 2 students					
					will be able to List the					
					risks and benefits of					
					hormone replacement					
					therapy (HRT)					
					<ul> <li>f) At the end of session,</li> </ul>					
					phase 3 part 2 students					
					will be able to Describe					
					the lifestyle changes that		1			
					would help in treating					
					menopausal symptoms		1			
OG32.2	Enumerate the causes of postmenopausal	K	KH	Υ	a) At the end of session,	10.10.20	8.30-	Lecture,	Written/ Viva	
0632.2		ı,	IΛΠ	'						
	bleeding and describe its management				phase 3 part 2 students	23	9.30	small group	voce	
					will be able to Define		1	discussion		
					menopause and		1	Bedside		
					postmenopausal			clinics		
					bleeding		1			
					b) At the end of session,					
					mbass 2 mart 2 students					

Topic: Benig Lesions of th	n, Pre-malignant (CIN) and Malignant ne Cervix		Numbe	er of comp	etencies: ( 04)		Number of p	rocedures that	t require certific	cation : (NIL	.)
OG33.1 CI eti dif	lassify, describe and discuss the iology, pathology, clinical features, fferential diagnosis, investigations and aging of cervical cancer	K/S	KH	Y			8.30-9.30 8.30-9.30 8.30-9.30 8.30-9.30	Lecture, Small group discussion, Bedside clinics	Written/ Viva voce/ Skill assessment		
ind Be	escribe the principles of management cluding surgery and radiotherapy of enign, Pre-malignant (CIN) and alignant Lesions of the Cervix	К	KH	Y	the staging of cervical	17.10.2023 31.10.2023 24.11.2023	8.30-9.30 8.30-9.30 8.30-9.30	Lecture, Small group discussion, Bedside clinics	Written/ Viva voce/ Skill assessment		

OG33.3	Describe and demonstrate the screening	K/S	SH	Υ	<ul> <li>a) At the end of session,</li> </ul>	24.10.2023	8.30-9.30	DOAP	Skill	Commi	
	for cervical cancer in a simulated				phase 3 part 2 students			session	assessment	Medicir	ine
	environment				will be able to describe						
					the benefit of screening						
					for pre-invasive disease						
					b) At the end of session,						
					phase 3 part 2 students						
					will be able to describe						
					the protocol for cervical						
					cancer screening in our						
					country with pap smear						
					<ul><li>c) At the end of session,</li></ul>						
					phase 3 part 2 students						
					will be able to distinguish						
					different methods in pap						
					smear screening						
					-						
							1				

OG33.4	Enumerate the methods to prevent cancer	K	K	Υ	a) At the end of session,	24.10.2023	8.30-9.30	Lecture,	Viva voce/		
	of cervix including visual inspection with				phase 3 part 2 students			Small group	Written		
	acetic acid (VIA), visual inspection of				will be able to describe			discussion,			
	cervix with Lugol's iodine (VILI), pap				the role of VIA, VILI in			Bedside			
	smear and colposcopy				resource limited setting			clinics			
					b) At the end of session,						
					phase 3 part 2 students						
					will be able to						
					demonstrate the role of						
					colposcopy in evaluating						
					the abnormal smear						
					<ul><li>c) At the end of session,</li></ul>						
					phase 3 part 2 students						
					will be able to define the						
					usefulness of HPV						
					screening						
					d) At the end of session,						
					phase 3 part 2 students						
					will be able to						
					demonstrate the benefits						
					and limitations of						
					immunisation against						
					human papillomavirus						
					disease.						
Tania, Da	high and malignant diseases of the		Microsch	or of oo:	estancias: ( 04)	<del> </del>	lumbar of	 	 	ination . All	
	enign and malignant diseases of the		Numr	er or comp	etencies: ( 04)	'	number of pr	ocedures tha	t require certif	ication : (Ni	L)
luterus an	d the ovaries										

OG34.1	Describe and discuss acticles:	1/	IZLI	V	a) At the end of coories	07.44.00	0.00	II a atuma	Vivo vocal	
OG34.1	Describe and discuss aetiology,	K	KH	Υ	a) At the end of session,	07.11.20	8.30-	Lecture,	Viva voce/	
	pathology, staging clinical features,				phase 3 part 2 students	23	9.30	Bedside	Written/ skill	
	differential diagnosis, investigations,				will be able to describe			clinics	assessment	
	staging laparotomy and principles of				different types of					
	management of endometrial cancer				endometrial hyperplasia,					
					itsetiology,					
					histopathology,					
					investigations and					
					management of different					
					types of endometrial					
					hyperplasia.					
					b) At the end of session,					
					phase 3 part 2 students					
					will be able to identify					
					women with risk factors					
					for endometrial cancer					
					c) At the end of session,					
					phase 3 part 2 students					
					will be able to describe					
					the presenting					
					symptoms of					
					endometrial cancer					
					d) At the end of session,					
					phase 3 part 2 students					
					will be able to employ					
					appropriate					
					investigations for women					
					_					
					with symptoms suggestive of					
					endometrial cancer					
					e) At the end of session,					
					phase 3 part 2 students					
					will be able to describe					
					the staging of					
					endometrial cancer and					
					the treatment modalities					
					for the various stages					
					f) At the end of session,					
					phase 3 part 2 students					

00010	Is a constant	14/0	1411					ъ.	I / I	
OG34.2	Describe and discuss the etiology,	K/S	KH	Υ	a) At the end of session,	14.11.20	8.30-	Lecture	Theory/	
	pathology, classification, staging of				phase 3 part 2 students	23	9.30		OSCE/	
	ovarian cancer, clinical features,				will be able to explain the	21.11.20			clinical	
	differential diagnosis, investigations,				classification of ovarian	23			assessment/	
	principal of management including staging				tumours and their origin				Viva voce	
	laparotomy				b) At the end of session,					
					phase 3 part 2 students					
					will be able to list out the					
					differential diagnosis of					
					abdominopelvic mass					
					c) At the end of session,					
					phase 3 part 2 students					
					will be able to					
					demonstrate the					
					knowledge for working					
					up a case of ovarian					
					mass with appropriate					
					investigations					
					d) At the end of session,					
					phase 3 part 2 students					
					will be able to					
					differentiate benign from					
					malignant ovarian					
					tumour					
					e) At the end of session,					
					phase 3 part 2 students					
					will be able to discuss					
					management of benign					
					ovarian tumours					
					f) At the end of session,					
					phase 3 part 2 students					
					will be able to describe					
					the risk factors for					
					ovarian cancer					
					g) At the end of session,					
					phase 3 part 2 students					
					will be able to describe					
					the presenting					
L					symptoms of ovarian					

0001-	Is	14/0	1211	., .	) A	1		I	I /	1	
OG34.3	Describe and discuss the etiology,	K/S	KH	Υ	a) At the end of session,	28.11.20	8.30-	Lecture	Theory/		
	pathology, classification, staging, clinical				phase 3 part 2 students	23	9.30		OSCE/		
	features, differential diagnosis,				will be able to				clinical		
	investigations and management of				differentiate the				assessment/		
	gestational trophoblastic disease				terminologies in GTD						
					b) At the end of session,						
					phase 3 part 2 students						
					will be able to describe						
					the etiology,clinical						
					presentation and						
					ultrasound diagnosis of						
					GTD						
					c) At the end of session,						
					phase 3 part 2 students						
					will be able to have an						
					awareness of differences						
					in genetics and						
					histopathology in						
					different types of GTD						
					d) At the end of session,						
					phase 3 part 2 students						
					will be able to						
					understands the						
					complications associated						
					with molar pregnancies						
					in present pregnancies						
					need for follow up after						
					treatment						
					e) At the end of session,						
					phase 3 part 2 students						
					will be able to						
					understand the						
					preference of treatment						
					by surgical uterine						
					evacuation						
					f) At the end of session,						
					phase 3 part 2 students						
					will be able to describes						
					the method of followup						

describe the technique and complications Dilatation & Curettage (D&C); EA-ECC; cervical biopsy; abdominal hysterectomy; myomectomy; surgery for ovarian tumours; staging laparotomy; vaginal hysterectomy including pelvic floor repair; Fothergill's operation, Laparoscopy; hysteroscopy; management of postoperative complications			will be able to describe the principles and steps involved in Dilatation& Curettage. b) At the end of session, phase 3 part 1 students will be able to describe the principles and procedure involved in Endocervical curettage c) At the end of session, phase 3 part 1 students will be able to describe the principles and procedure involved in Cervical biopsy. d) At the end of session, phase 3 part 1 students will be able to describe the procedure, indications, contraindicationsand complications in Endometrial ablation e) At the end of session, phase 3 part 1 students will be able to describe the procedure, indications, contraindicationsand complications in abdominal hysterectomy f) At the end of session, phase 3 part 1 students will be able to describe the procedure, indications in abdominal hysterectomy f) At the end of session, phase 3 part 1 students will be able to describe the procedure, indications.			observe procedures and surgeries in OR			
Topic: Obstetrics & Gynecological skills -	Numb	er of comp	etencies: ( 17)	Number of procedures that require certification : (NIL)					

OG35.1	Obtain a logical anguence of history, and	K/S	SH	Υ	a) At the and of acceion	14.04.0000	20 4 20	Bedside	Clinical	
OG35.1	Obtain a logical sequence of history, and	K/5	ЭН	Y	a) At the end of session,		2.30-4.30	clinics		
	perform a humane and thorough clinical				phase III part 1 students		2.30-4.30	clinics	assessment/	
	examination, excluding internal				should be able to collect		2.30-4.30		Viva voce	
	examinations (per- rectal and per-vaginal)				, ,	04.02.2022	2.30-4.30			
					sequence from an					
					antenatal woman					
					b) At the end of session,					
					phase III part 1 students					
					should be able to collect					
					history in a logical					
					sequence from woman					
					with gynecological					
					complaints					
					<ul><li>c) At the end of session,</li></ul>					
					phase III part 1 students					
					should be able to check					
					for vital signs, general					
					examination and					
					anthropometric					
					measurements in a					
					patient					
					d) At the end of session,					
					phase III part 1 students					
					should be able to					
					demonstrate Leopold's					
					maneuver in a manikin					
					e) At the end of session,					
					phase III part 1 students					
					should be able to					
					demonstrate speculum					
					examination in a manikin					
					f) At the end of session,					
					phase III part 1 students					
					should be able to	[		ĺ		
					demonstrate pelvic	[		ĺ		
					assessment in a manikin	[		ĺ		
					g) At the end of session,					
					phase III part 1 students					
					should be able to					

OG35.2	Arrive at a logical provisional diagnosis after examination.	K/S	SH	Y	a) At the end of session, phase III part 1 students should be able to Interpret history and physical exam findings b) At the end of session, phase III part 1 students should be able to develop a complete problem list and create a broad initial differential diagnosis	2.30-4.30	Bedside clinics	Clinical assessment/ Viva voce	
OG35.3	Recognize situations, which call for urgent or early treatment at secondary and tertiary centres and make a prompt referral of such patients after giving first aid or emergency treatment.	K/S	SH	Y	a) At the end of phase III part 2 students should be able to recognise, investigate, resuscitate and manage the woman with an acute abdomen. b) At the end of phase III part 2 students should be able to recognise, investigate, resuscitate and refer a woman with obstetric emergency	2.30-4.30	Bedside clinics	Clinical assessment/ Viva voce	

0005.4	Demonstrate Setum and and	۸ (۵	011		-\ At the end of end 'en	05.00.00	0.00.4.00	In a delta de	lor:-:	
OG35.4	Demonstrate interpersonal and	A/C	SH	Υ	a) At the end of session,		2.30-4.30	Bedside	Clinical	
	communication skills befitting a physician				phase III part 1 students	22		clinics	assessment/	
	in order to discuss illness and its outcome				should be able to use				Viva voce	
	with patient and family				communication					
					techniques that enable					
					development of a					
					therapeutic alliance with					
					the patient and family,					
					being sensitive to the					
					unique social condition					
					and cultural background					
					of the family					
					b) At the end of session,					
					phase III part 1 students					
					should be able to identify					
					the primary concerns of					
					the patient					
					c) At the end of session,					
					phase III part 1 students					
					should be able to					
					Discuss medical					
					information in terms					
					understandable to					
					patients					
					d) At the end of session,					
					phase III part 1 students					
					should be able to					
					Effectively communicate					
					information about the					
					diagnosis and treatment					
					to the patient					
					e) At the end of session,					
					phase III part 1 students					
					should be able to					
					Recognize the important					
					role of patient education					
					in treatment of acute and					
					chronic illness, and					
					prevention of disease					

OG35.5	Determine gestational age, EDD and obstetric formula	K/S	SH	Y	a) At the end of session, phase III part 1 students should be able to Calculate gestational age, EDD from last menstrual period b) At the end of session, phase III part 1 students should be able to Generate obstetric formula for a given antenatal woman in bedside clinic	04.03.20 22	2.30-4.30	Bedside clinics	Clinical assessment/ Viva voce	
OG35.6	Demonstrate ethical behavior in all aspects of medical practice.	A/C	SH	Y	a) At the end of session, phase III part 2 students should be able to Demonstrate a commitment to ethical principles pertaining to provision or withholding of clinical care, confidentiality of patient information, and informed consent. b) At the end of session, phase III part 2 students should be able to demonstrate self-discipline, responsibility and punctuality in attending to ward duties, in the operating room, and at meetings and other activities, and be a moral and ethical role model for others		2.30-4.30	Bedside clinics	Clinical assessment/ Viva voce	

OG35.7	Obtain informed consent for any examination / procedure	S	SH	Y	a) At the end of session, phase III part 2 students should be able to explain indications, risks and benefits of procedures, and perioperative management and complications	2.30-4.30	clinics	Clinical assessment/ Viva voce	

OG35.8 Write a complete	e case record with all									
		S	SH	Υ	a) At the end of session,	18.01.2023	2.30-4.30	Bedside	Clinical	
neces	sary details				phase III part 2 students			clinics	assessment/	
					should be able to take				Viva voce	
					Gynecologic history					
					including a menstrual					
					and sexual history;					
					obstetrical history; family					
					history; social history;					
					medical and surgical					
					history					
					b) At the end of session,					
					phase III part 2 students					
					should be able to take					
					History: ASK • Name,					
					age, address, phone					
					number, occupation,					
					marital status •					
					Menstrual history: date					
					of first day of LMP;					
					current or previous					
					breastfeeding, and					
					contraception;					
					calculation of EDD and					
					gestational age •					
					Obstetric history:					
					number of previous					
					pregnancies and					
					outcome of each;					
					previous cesarean					
					sections; problems and					
					complications including					
					bleeding and high blood					
					pressure • Gynecological					
					history • Medical history					
					including hypertension,					
					convulsions, diabetes,					
					tuberculosis, and other					
					past and current medical			ĺ		
					problems: current			ĺ		

000	144.6		a		Name of the state of the state of the state of the state of the state of the state of the state of the state of the state of the state of the state of the state of the state of the state of the state of the state of the state of the state of the state of the state of the state of the state of the state of the state of the state of the state of the state of the state of the state of the state of the state of the state of the state of the state of the state of the state of the state of the state of the state of the state of the state of the state of the state of the state of the state of the state of the state of the state of the state of the state of the state of the state of the state of the state of the state of the state of the state of the state of the state of the state of the state of the state of the state of the state of the state of the state of the state of the state of the state of the state of the state of the state of the state of the state of the state of the state of the state of the state of the state of the state of the state of the state of the state of the state of the state of the state of the state of the state of the state of the state of the state of the state of the state of the state of the state of the state of the state of the state of the state of the state of the state of the state of the state of the state of the state of the state of the state of the state of the state of the state of the state of the state of the state of the state of the state of the state of the state of the state of the state of the state of the state of the state of the state of the state of the state of the state of the state of the state of the state of the state of the state of the state of the state of the state of the state of the state of the state of the state of the state of the state of the state of the state of the state of the state of the state of the state of the state of the state of the state of the state of the state of the state of the state of the state of the state of the state of the state			In	lau i	-	
OG35.9	Write a proper discharge summary with all	S	SH	Υ	a) At the end of session,	25.01.2023	2.30-4.30	Bedside	Clinical		
	relevant information				phase III part 2 students			clinics	assessment		
					should be able to						
					Demonstrate knowledge						
					of the components and						
					structure of a thorough,						
					organized discharge						
					summary.						
					<ul><li>b) At the end of session,</li></ul>						
					phase III part 2 students						
					should be able to						
					Recognize components						
					of a discharge summary						
					that effectively facilitates						
					safe transition of care to						
					the ambulatory setting,						
					meeting the Systems-						
					Based Practice 4						
					Milestone (transitions						
					patients effectively within						
					and across health						
					delivery systems).						
					<u> </u>						
OG35.10	Write a proper referral note to secondary	S	SH	Υ	a) At the end of session,	01 02 20	2.30-4.30	Bedside	Clinical		
0000.10	or tertiary centres or to other physicians	Ü	0	•	phase III part 2 students	23	2.00 1.00	clinics	assessment/		
	with all necessary details.				should be able to	20			Viva voce		
	with all necessary details.				provides clear written				viva voce		
					communication when						
					making referrals,						
					highlighting the reason						
					for referral and pertinent						
					information that is useful						
					for the receiving health						
					care provider						

		-				1	1		
OG35.11	Demonstrate the correct use of appropriate universal precautions for self-protection against HIV and hepatitis and counsel patients	S	SH	Y	a) At the end of session, phase III part 1 students should be able to explain and demonstrate the use of personal protective equipment b) At the end of session, phase III part 1 students should be able to demonstrate passing a sharp. c) At the end of session, phase III part 1 students should be able to demonstrate 2 safe methods of re-sheathing a needle		DOAP session	Skill assessment	
OG35.12	Obtain a PAP smear in a stimulated environment	S	SH	Y	a) At the end of session, phase III part 2 students should be able to identify and describe the use of the common instruments needed for taking a pap smear b) At the end of session, phase III part 2 students should be able to perform a cervical smear using Ayres spatula in a simulated environment c) At the end of session, phase III part 2 students should be able to record physical findings after examination	2.30-4.30	DOAP session	Skill assessment	

OG35.13	Demonstrate the correct technique to perform artificial rupture of membranes in a simulated / supervised environment	S	SH	Y	a) At the end of session, phase III part 2 students should be able to perform artificial rupture of membranes in a woman in labor under supervision	15.02.2023	2.30-4.30	DOAP session	Skill assessment	
OG35.14	Demonstrate the correct technique to perform and suture episiotomies in a simulated/ supervised environment	8	SH	Y	a) At the end of session, phase III part 2 students should be able to demonstrate the correct placement and cutting of an episiotomy b) At the end of session, phase III part 2 students should be able to demonstrate ability to repair an episiotomy using continuous technique in simulation		2.30-4.30	DOAP session	Skill assessment	

0005.45	Demonstrate the comment to the force to	_	CLI		a) At the end of exerting	04 00 0000	ı	DO A D	Ici.:ii	
OG35.15	Demonstrate the correct technique to	S	SH	Υ		01.03.2023		DOAP	Skill	
	insert and remove an IUD in a simulated/				phase III part 2 students			session	assessment	
	supervised environment				should be able to state					
					verbally or in writing the					
					indications and					
					contraindications for					
					intrauterine device					
					placement.					
					b) At the end of session,					
					phase III part 2 students					
					should be able to					
					Counsel a patient on all					
					of the risks, benefit, and					
					alternatives of an					
					intrauterine device.					
					<ul><li>c) At the end of session,</li></ul>					
					phase III part 2 students					
					should be able to State					
					verbally or in writing the					
					equipment and supplies					
					necessary to					
					successfully perform the					
					placement of an					
					intrauterine device.					
					d) At the end of session,					
					phase III part 2 students					
					should be able to					
					Demonstrate in a					
					simulated environment					
					the steps of an					
					intrauterine device					
					placement					
					piacement					
							[			
							2.30-4.30			

OG35.16	Diagnose and provide emergency	K/S	SH	Υ	a) At the end of session,	08 03 3033	2.30-4.30	DOAP	Skill	
0033.10	management of antepartum and	103	311	'	phase III part 2 students	06.03.2023	2.30-4.30	session	assessment	
	postpartum hemorrhage in a simulated /				should be able to			36331011	assessment	
	guided environment				Demonstrate the ability					
					to perform a rapid and					
					appropriate assessment					
					of a hemodynamically					
					unstable patient					
					b) At the end of session,					
					phase III part 2 students					
					should be able to					
					perform the steps					
					necessary to prepare a					
					patient who is having a					
					antepartum hemorrhage					
					in a simulated context					
					c) At the end of session,					
					phase III part 2 students					
					should be able to					
					Counsel a woman on the					
					recurrence risks of					
					antepartum hemorrhage					
					d) At the end of session,					
					phase III part 2 students					
					should be able to					
					perform the steps					
					necessary to prepare a					
					patient who is having a					
					postpartum hemorrhage					
					due to uterine atony in a					
					simulated context					
					e) At the end of session,					
					phase III part 2 students					
					should be able to					
					demonstrate how to					
					communicate with the	[			1	
					patient about the	[			1	
					hemorrhage in a					
					simulated context					

	Demonstrate the correct technique of urinary catheterisation in a simulated/ supervised environment	O	SH	Y	a) At the end of session, phase III part 1 students should be able to list the indications for urinary catheterization. b) At the end of session, phase III part 1 students should be able to describe the appropriate catheter type/size. c) At the end of session, phase III part 1 students should be able to discuss the risks associated with catheterizations. d) At the end of session, phase III part 1 students should be able to describe the equipment for female/male/pediatric urinary catheterization. e) At the end of session, phase III part 1 students should be able to demonstrate a safe method of performing	2.30-4.30	DOAP session	Skill assessment		
Topic: Ot	ostetrics & Gynecological skills - II  Plan and institute a line of treatment, which is need based, cost effective and	K/S	<b>Numb</b> SH	per of comp	demonstrate a safe	Number of pr 2.30-4.30	ocedures that Bedside clinics, Small	Clinical	ication : (NI	L)
	which is need based, cost effective and appropriate for common conditions taking into consideration (a) Patient (b)						clinics, Small group discussion	assessment/ Viva voce		

OG36.2	Organise antenatal, postnatal, well-baby	K/S	KH	Υ	a) At the end of session,	22 03 2023		Bedside	Clinical	
0000.2	and family welfare clinics	100	1311	'	phase III part 2 students	22.00.2020		clinics	assessment/	
	and fairing wondre on nos				should be able to				Viva voce	
					describe the schedule,				1.74 7000	
					objectives and			ĺ		
					procedures covered in			ĺ		
					each of the four FANC					
					visits for women in the					
					basic component.					
					b) At the end of session,					
					phase III part 2 students					
					should be able to					
					discuss special					
					recommendations about					
					the woman's care during					
					the antenatal, labor/birth,					
					and postpartum periods,					
					referral to special care,					
					or supportive services as					
					indicated					
					c) At the end of session,			ĺ		
					phase III part 2 students					
					should be able to					
					perform risk assessment					
					and detect					
					signs/symptoms of					
					complications or					
					diseases					
					d) At the end of session,					
					phase III part 2 students					
					should be able to					
					communicate key					
					information on postnatal					
					care including					
					complications for the					
					mother and baby.					
					e) At the end of session,					
					phase III part 2 students		[			
					should be able to		2.30-4.30			

OG36.3	Demonstrate the correct technique of punch biopsy of uterus in a simulated/ supervised environment	S	SH	Y	a) At the end of session, phase III part 2 students should be able to describe the indications and techniques of Loop Electrosurgical Excision procedure and cold knife cone b) At the end of session, phase III part 2 students should be able to explain the failure rates and risk factors for LEEP and CKC	29.03.20 23	2.30-4.30		Clinical assessment/ Viva voce		
Topic: O	ostetrics & Gynecological skills - III N		Numb	per of comp	etencies: ( 07)	N	lumber of pr	ocedures that	require certifi	cation : (NI	L)
OG37.1	Observe and assist in the performance of a Caesarean section	K/S/A/C	SH	Y	<ul> <li>a) At the end of session, phase III part 2 students should be able to explain preoperative planning for cesarean section including options for anesthesia and patient preparation.</li> <li>b) At the end of session, phase III part 2 students should be able to Demonstrate the steps of a cesarean section</li> </ul>	05.04.20 23	2.30-4.30	Bedside clinics, Small group discussion	Log book		

OG37.2	Observe and assist in the mental area of	K/C/A/C	CII	Υ	a) At the ord of cooding	10.04.00		Dodoid -	Clinical	
OG37.2	Observe and assist in the performance of	K/S/A/C	SH	Y	a) At the end of session,	12.04.20		Bedside	Clinical	
	Laparotomy				phase III part 2 students	23			assessment/	
					should be able to				Viva voce	
					recognise the correct			discussion		
					choice of incision					
					appropriate to the clinical					
					situation					
					b) At the end of session,					
					phase III part 2 students					
					should be able to assist					
					in open and close					
					incisions effectively					
					c) At the end of session,					
					phase III part 2 students					
					should be able to					
					describe the principles					
					involved in performing					
					the most common					
					abdominal procedures in					
					gynaecology.					
					d) At the end of session,					
					phase III part 2 students					
					should be able to					
					Observe the process of					
					positioning and					
					preparing the patient for					
					abdominal surgery					
					e) At the end of session,					
					phase III part 2 students					
					should be able to					
					Observe the instruments					
					involved in opening the					
					abdomen					
					f) At the end of session,					
					phase III part 2 students					
					should be able to					
					Observe the					
					complications have to		2 20 4 22			
					deal with from the skin		2.30-4.30			

0007.0	Observe and societ in the newform and	KICIAIC	CLI	V	a) At the end of exerting	40.04.0000		Dadaida	Oliminal	
OG37.3	Observe and assist in the performance of	K/S/A/C	SH	Y	a) At the end of session,	19.04.2023		Bedside	Clinical	
	Hysterectomy – abdominal/vaginal				phase III part 2 students			clinics, Small		
					should be able to			group	Viva voce	
					Observe and assist in			discussion		
					appropriate exposure of					
					the pelvic organs that					
					allows a safe approach					
					to remove the uterus in a					
					chronological way.					
					<ul><li>b) At the end of session,</li></ul>					
					phase III part 2 students					
					should be able to					
					Observe that double					
					clamp and double					
					ligation of the pedicles					
					for good haemostasis					
					and to reduce the risk of					
					postoperative bleeding					
					c) At the end of session,					
					phase III part 2 students					
					should be able to					
					Observe that					
					haemostasis should be					
					checked at all pedicles					
					before closure of the					
					abdomen					
					d) At the end of session,					
					phase III part 2 students					
					should be able to					
					Demonstrate the basic					
					steps in performing					
					abdominal hysterectomy					
					e) At the end of session,					
					phase III part 2 students					
					should be able to Able to					
					identify important					
									ĺ	
					anatomic landmarks					
		] [					2.30-4.30			
							1			

OG37.4	Observe and assist in the performance of Dilatation & Curettage (D&C)	K/S/A/C	SH	Y	a) At the end of session, phase III part 2 students should be able to state verbally or in writing the indications and contraindications for dilation and curettage b) At the end of session, phase III part 2 students should be able to properly counsel a patient on all of the risks, benefits, and alternatives for dilation and curettage c) At the end of session, phase III part 2 students should be able to state verbally or in writing the equipment and supplies necessary to successfully perform an a dilation and curettage d) At the end of session, phase III part 2 students should be able to demonstrate in a simulated environment the steps of a dilation and curettage	26.04.2023		Bedside clinics, Small group discussion	Clinical assessment/ Viva voce	
							2.30-4.30			
OG37.5	Observe and assist in the performance of Endometrial aspiration - endocervical curettage (EA-ECC)	K/S/A/C	SH	Y	a) At the end of session, phase III part 2 students should be Able to state verbally or in writing the indications and contraindications for endometrial biopsy in the office setting.			Bedside clinics, Small group discussion	Viva voce	


OG37.6	Observe and assist in the performance of outlet forceps application of vacuum and breech delivery	K/S/A/C	SH	Y	a) At the end of session, phase III part 2 students should be able to Counsela woman with breech presentation on mode of delivery b) At the end of session,	26.04.2023	2.30-4.30	Bedside clinics, Small group discussion	Log book		
OG37.7	Observe and assist in the performance of MTP in the first trimester and evacuation in incomplete abortion	K/S/A/C	SH	Y	phase III part 2 students should be able to Demonstrate the a) At the end of session, phase III part 2 students should be able to obtain consent for induced abortion b) At the end of session, phase III part 2 students should be able to Counsel a woman for apostbasic and	03.05.2023	2.30-4.30	group discussion	Clinical assessment/ Viva voce		
Number o	of competencies:		Numb	per of comp	etencies: ( 04)	1	Number of pr	ocedures that	require certifi	ication : (NI	L)

OG38.1	Laparoscopy	K/S/A/C	KH	Υ	a) At the end of session,	20.01.2023		Bedside	Clinical	Ī	
3000.1		1,00,7,00	1311	'	phase III part 2 students			clinic, Small	assessment/		
					should be able to Select			group	Viva voce		
					patients for laparoscopic			discussion	1		
					surgery						
					b) At the end of session,						
					phase III part 2 students						
					should be able to						
					Recognise main						
					laproscopic equipment						
					and instruments						
					c) At the end of session,						
					phase III part 2 students						
					should be able to						
					Address common risks						
					and safety issues						
					associated with						
					laparoscopic surgery,						
					such as those						
					associated with entry						
					techniques and use of						
					energy devices						
					d) At the end of session,						
					phase III part 2 students						
					should be able to						
					describe operative steps						
					for common						
					laparoscopic procedures						
					such as ovarian						
					cystectomy and						
					treatment of ectopic						
					pregnancy						
					e) At the end of session,						
					phase III part 2 students						
					should be able to			ĺ			
					describe techniques for						
					specimen retrieval,						
					adhesion prevention and			l			
					port closure.		9.30-10.3	9			

00006	In .	14/0/4/2	171.1	\ \ \ \ \ \ \ \ \ \ \ \ \ \ \ \ \ \ \	\ AI	00.04.0000	ı	ls	lor : i	1	
OG38.2	Hysteroscopy	K/S/A/C	KH	Υ	a) At the end of session,	20.01.2023			Clinical		
					phase III part 2 students			clinics, Small			
					should be able to list the				Viva voce		
					equipment and supplies			discussion			
					needed for laparoscopic						
					(L/S) sterilization						
					b) At the end of session,						
					phase III part 2 students						
					should be able to Explain						
					the steps/types of L/S						
					sterilization						
					c) At the end of session,						
					phase III part 2 students						
					should be able to						
					Describe L/S entry						
					techniques/ trocar						
					insertion are covered in						
					other modules						
					d) At the end of session,						
					phase III part 2 students						
					should be able to List						
					possible complications of						
					L/S sterilization						
					e) At the end of session,						
					phase III part 2 students						
					should be able to						
					Observe correct						
					application of fallop rings						
							9.30-10.3	d			
							J.JU 10.J	1			

OG38.3	Lap sterilization	K/S/A/C	KH	Y	a) At the end of session,	20.01.20		Bedside	Clinical	
					phase III part 2 students	23		clinics, Small	assessment/	
					should be able to list the			group discussion	Viva voce	
					equipment and supplies needed for laparoscopic			discussion		
					(L/S) sterilization					
					b) At the end of session,					
					phase III part 2 students					
					should be able to Explain					
					the steps/types of L/S					
					sterilization					
					c) At the end of session,					
					phase III part 2 students					
					should be able to					
					Describe L/S entry					
					techniques/ trocar					
					insertion are covered in other modules					
					d) At the end of session,					
					phase III part 2 students					
					should be able to List					
					possible complications of					
					L/S sterilization					
					e) At the end of session,					
					phase III part 2 students					
					should be able to					
					Observe correct					
					application of fallop rings					
OG38.4	Assess the need for and issue proper	K/S/A/C	KH	Υ	a) At the end of session,			Bedside	Clinical	
	medical certificates to patients for various				phase III part 2 students			clinics, Small	assessment/	
	purposes				should be able to			group	Viva voce	
					Discuss the purpose of	10.05.2022	2 20 4 20	discussion		
					medical certificates	10.05.2023	2.30-4.30			
					b) At the end of session,					
					phase III part 2 students					
					should be able to					

	Column C: K- Knowledge, S – Skill, A - Attitude / professionalism, C- Communication. Column D: K – Knows, KH - Knows How, SH - Shows how, P- performs independently, Column F: DOAP session – Demonstrate, Observe, Assess, Perform.
	Column H: If entry is P: indicate how many procedures must be done independently for certification/ graduation



Pediatrics






















dicine			
	_		

















Radiodiagnosi s	

































Pediatrics	
Pediatrics	
Pediatrics	

	_
Pediatrics	
•	



y Medicine	






















































































]			
1			







